# **AMGEN KYPROLIS**<sup>®</sup>





ΕN

- Geriatric Use: In the Kyprolis clinical trials, the incidence of adverse events was greater in patients  $\geq$  75 years of age. (8.5) Hepatic Impairment: Reduce the dose of Kyprolis by 25% in patients with mild or moderate hepatic impairment. (2.4) • Patients on Hemodialysis: Administer Kyprolis after the hemodialysis procedure. (2.1) Lactation: Advise women not to breastfeed. (8.2)
- See 17 for PATIENT COUNSELING INFORMATION

HIGHLIGHTS OF PRESCRIBING INFORMATION

ing information for KYPROLIS.

osage and Administration (2.1, 2.2, 2.3, 2.6)

Kyprolis is a proteasome inhibitor that is indicated:

received one or more lines of therapy. (1, 14)

The following dosing regimens are available: (2.2)

symptoms develop or reappear. (2.1)

Kyprolis plus Dexamethasone, or Monotherapy

Regimen

None, (4)

Kyprolis plus Dexamethasone

evaluate promptly. (5.1)

indicated. (2.3, 5.11)

peripheral. (6)

Transplant-Ineligible Patients (5.15)

pregnant while being treated. (5.16, 8.1)

Reporting of suspected adverse reactions

levels and treat promptly. (5.3)

See Full Prescribing Information for dosing. (2.2)
Hydrate prior to and following Kyprolis administration as needed. (2.1)

For injection: 60 mg lyophilized powder in single-dose vial for reconstitution. (3)

Acute Renal Failure: Monitor serum creatinine regularly. (5.2)

Pulmonary Hypertension: Withhold Kyprolis and evaluate. (5.5)

Venous Thrombosis: Thromboprophylaxis is recommended. (5.8

Infusion Reactions: Premedicate with dexamethasone. (2.1, 5.9)

controlled, interrupt treatment with Kyprolis. (5.7)

Warnings and Precautions (5.9)

KYPROLIS® (carfilzomib) for injection, for intravenous use

These highlights do not include all the information needed to use KYPROLIS safely and effectively. See full

--- RECENT MAJOR CHANGES -

- INDICATIONS AND USAGE -

in combination with dexamethasone or with lenalidomide plus dexamethasone for the treatment of patients

with relapsed or refractory multiple myeloma who have received one to three lines of therapy. (1, 14)

----- DOSAGE AND ADMINISTRATION -

Kyprolis, Lenalidomide, and Dexamethasone, or Monotherapy 20/27 mg/m<sup>2</sup> twice weekly 10 minutes

- DOSAGE FORMS AND STRENGTHS

-- CONTRAINDICATIONS--

WARNINGS AND PRECAUTIONS---

Tumor Lysis Syndrome (TLS): Administer pre-treatment hydration. (2.1) Monitor for TLS, including uric acid

Pulmonary Toxicity, including Acute Respiratory Distress Syndrome, Acute Respiratory Failure, and Acute

Dyspnea: For severe or life-threatening dyspnea, withhold Kyprolis and evaluate. (5.6)
 Hypertension, including Hypertensive Crisis: Monitor blood pressure regularly. If hypertension cannot be

Hemorrhage: Fatal or serious cases of hemorrhage may occur, including gastrointestinal, pulmonary, and

Hepatic Toxicity and Hepatic Failure: Monitor liver enzymes regularly. Withhold Kyprolis if suspected. (5.12)

Posterior Reversible Encephalopathy Syndrome (PRES): Consider neuro-radiological imaging (MRI) for onset of

Increased Fatal and Serious Toxicities in Combination with Melphalan and Prednisone in Newly Diagnosed

--- ADVERSE REACTIONS --

The most common adverse reactions occurring in at least 20% of patients treated with Kyprolis in monotherapy

combination therapy trials: anemia, neutropenia, diarrhea, dyspnea, fatigue, thrombocytopenia, pyrexia, insomnia

eporting suspected adverse reactions after authorization of the medicinal product is important. It allows

continued monitoring of the benefit/risk balance of the medicinal product. Healthcare professionals are

---- USE IN SPECIFIC POPULATIONS -

trials: anemia, fatigue, thrombocytopenia, nausea, pyrexia, dyspnea, diarrhea, headache, cough, edema

The most common adverse reactions occurring in at least 20% of patients treated with Kyprolis in the

Embryo-Fetal Toxicity: Kyprolis can cause fetal harm. Females of reproductive potential should avoid becoming

Thrombotic Microangiopathy: Monitor for signs and symptoms. Discontinue Kyprolis if suspected. (5.13)

Diffuse Infiltrative Pulmonary Disease: Withhold Kyprolis and evaluate promptly. (5.4)

intracranial hemorrhage. Promptly evaluate signs and symptoms of blood loss. (5.10)

visual or neurological symptoms: discontinue Kyprolis if suspected. (5.14)

muscle spasm, cough, upper respiratory tract infection, hypokalemia. (6)

asked to report any suspected adverse reactions to their local representative

Thrombocytopenia: Monitor platelet counts; interrupt or reduce Kyprolis dosing as clinically

Cardiac Toxicities: Monitor for signs and symptoms of cardiac failure or ischemia. Withhold Kyprolis and

• as a single agent for the treatment of patients with relapsed or refractory multiple myeloma who have

· Premedicate Kyprolis infusions with dexamethasone prior to all Cycle 1 doses and if infusion reaction

### FULL PRESCRIBING INFORMATION: CONTENTS\* INDICATIONS AND USAGE

- Relapsed or Refractory Multiple Myeloma
- DOSAGE AND ADMINISTRATION Administration Precautions
- Recommended Dosing
- Dose Modifications Based on Toxicities
- Dose Modifications for Use in Hepatic Impairmen Dosing in Patients with End Stage Renal Disease
- nstitution and Preparation for Intravenous Administratio
- DOSAGE FORMS AND STRENGTHS
- CONTRAINDICATION
- WARNINGS AND PRECAUTIONS
- Cardiac Toxicities
- Acute Renal Failure
- Tumor Lysis Syndrome
- Pulmonary Toxicity
- Pulmonary Hypertension
- Dyspnea
- Hypertension

- .8 Venous Thrombosis
- Infusion Reactions
- 5.10 Hemorrhage
- 5.12 Hepatic Toxicity and Hepatic Failure
- Thrombotic Microangiopathy
- 5.14 Posterior Reversible Encephalopathy Syndrome 5.15 Increased Fatal and Serious Toxicities in Combination with Melphalan and Prednisone in Newly
- Diagnosed Transplant-Ineligible Patients 5.16 Embryo-Fetal Toxicity
- ADVERSE REACTIONS **Clinical Trials Experience**
- 6.2 Postmarketing Experience
- USE IN SPECIFIC POPULATIONS
- Pregnancy
- Lactation Females and Males of Reproductive Potential
- Pediatric Us
- 8.5 Geriatric Use Hepatic Impairment
- 10 OVERDOSAGE
- DESCRIPTION
- CLINICAL PHARMACOLOGY 12.1 Mechanism of Action
- 12.2 Pharmacodynamics
- 13 NONCLINICAL TOXICOLOGY
- 13.1 Carcinogenesis, Mutagenesis, Impairment of Fertility 13.2 Animal Toxicology and/or Pharmacology
- 14 CLINICAL STUDIES
- 14.1 In Combination with Lenalidomide and Dexamethasone for the Treatment of Patients with Relapsed or Refractory Multiple Myeloma
- 14.2 In Combination with Dexamethasone for the Treatment of Patients with Relapsed or Refractory Multiple Myeloma
- 14.3 Monotherapy for the Treatment of Patients with Relapsed or Refractory Multiple Myeloma 16 HOW SUPPLIED/STORAGE AND HANDLING
- 6.1 How Supplied .2 Storage and Handling
- 17 PATIENT COUNSELING INFORMATION

\*Sections or subsections omitted from the Full Prescribing Information are not listed.

- FULL PRESCRIBING INFORMATION
- 1 INDICATIONS AND USAGE 1.1 Relapsed or Refractory Multiple Myeloma
- Kyprolis is indicated in combination with dexamethasone or with lenalidomide plus dexamethasone for the treatment of patients with relapsed or refractory multiple myeloma who have received one to three lines
- Kyprolis is indicated as a single agent for the treatment of patients with relapsed or refractory multiple
- myeloma who have received one or more lines of therapy.
- DOSAGE AND ADMINISTRATION 2.1 Administration Precautions
- Hydration Adequate hydration is required prior to dosing in Cycle 1, especially in patients at high-risk of tumor lysis syndrome (TLS) or renal toxicity. The recommended hydration includes both oral fluids (30 mL per kg at least 48 hours before Cycle 1, Day 1) and intravenous fluids (250 mL to 500 mL of appropriate travenous fluid prior to each dose in Cycle 1). If needed, give an additional 250 mL to 500 mL of intravenous fluids following Kyprolis administration. Continue oral and/or intravenous hydration, as needed, in subsequent cycles. Monitor patients for evidence of volume overload and adjust hydration to individual patient needs.
- pecially in patients with or at risk for cardiac failure [see Warnings and Precautions (5.1, 5.3)]. Electrolyte Monitoring - Monitor serum potassium levels regularly during treatment with Kyprolis. Premedications - Premedicate with the recommended dose of dexamethasone for monotherapy or the recommended dexamethasone dose if on combination therapy [see Dosage and Administration (2.2)]. inister dexamethasone orally or intravenously at least 30 minutes but no more than 4 hours prior to all doses of Kvorolis during Cvcle 1 to reduce the incidence and severity of infusion reactions [see Warnings and Precautions (5.9)]. Reinstate dexamethasone premedication if these symptoms occur during subsequent cycles.
- Administration Kyprolis can be administered in a 50 mL or 100 mL intravenous bag of 5% Dextrose Injection, USP. Infuse over 10 or 30 minutes depending on the Kyprolis dose regimen *[see Dosage and* nistration (2.2)]. Administer as an intravenous infusion. Flush the intravenous administration line with normal saline or 5% Dextrose Injection. USP immediately before and after Kyprolis administration. Do not mix
- is with or administer as an infusion with other medicinal products. Dose Calculation - Calculate the Kyprolis dose (see Dosage and Administration (2.2)) using the patient's actual body surface area (BSA) at baseline. In patients with a BSA greater than 2.2 m<sup>2</sup>, calculate the dose based upon a BSA of 2.2 m<sup>2</sup>.

- Thromboprophylaxis Thromboprophylaxis is recommended for patients being treated with the combination of Kyprolis with dexamethasone. The thromboprophylaxis regimen about the baned on a passengement of the activate undertained inclusion. Constructions (5.0):
   2.3 Dose Modifications Based on Toxicities Modify dosing based on toxicity. Recommended a based on toxicity. Recommended and the based on toxicity. Recommended a should be based on an assessment of the patient's underlying risks *[see Warnings and Precautions (5.8)]*.
- Infection Prophylaxis Consider antiviral prophylaxis for patients being treated with Kyprolis to decrease the risk of hernes zoster reactivation
- Patients on Hemodialysis Administer Kyprolis after the hemodialysis procedure. 2.2 Recommended Dosing 10/2019
  - Kyprolis in Combination with Dexamethasone

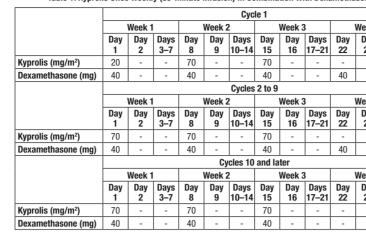
Infusion time

20/70 mg/m<sup>2</sup> once weekly 30 minutes

20/56 mg/m<sup>2</sup> twice weekly 30 minutes

For the combination regimen with dexamethasone alone, administer Kyprolis intravenously once week weekly as a 30-minute infusion as described in Table 1 & 2 below. Once weekly 20/70 mg/m<sup>2</sup> regimen by 30-minute infusion

Kyprolis is administered intravenously as a 30-minute infusion once weekly for three weeks followed by rest period as shown in Table 1. Each 28-day period is considered one treatment cycle. Administer Kyc starting dose of 20 mg/m² in Cycle 1 on Day 1. If tolerated, escalate the dose to 70 mg/m² on Day 8 o Dexamethasone 40 mg is taken by mouth or intravenously on Days 1, 8, and 15 of all cycles and on Da Cycles 1 to 9. Administer dexamethasone 30 minutes to 4 hours before Kyprolis. Table 1: Kyprolis Once Weekly (30-Minute Infusion) in Combination with Dexamethason



Treatment may be continued until disease progression or unacceptable toxicity occurs [see Dosage and Administration (2.3)]. Refer to the dexamethasone Prescribing Information for other information on that product. *Twice weekly 20/56 mg/m<sup>2</sup> regimen by 30-minute infusion* 

Kyprolis is administered intravenously as a 30-minute infusion on two consecutive days, each week for three weeks followed by a 12-day rest period as shown in Table 2. Each 28-day period is considered one treatment cycle. Administer Kyprolis at a starting dose of 20 mg/m<sup>2</sup> in Cycle 1 on Days 1 and 2. If tolerated, escalate the lose to 56 mg/m<sup>2</sup> on Day 8 of Cycle 1. Dexamethasone 20 mg is taken by mouth or intravenously on Days 1, 2, 8, 9, 15, 16, 22, and 23 of each 28-day cycle. Administer dexamethasone 30 minutes to 4 hours before Kyprolis.

Table 2: Kyprolis Twice Weekly (30-Minute Infusion) in Combination with Dexamethason



Kyprolis (mg/m²) reatment may be continued until disease progression or unacceptable toxicity occurs [see Dosage and

Administration (2.3). Refer to the dexamethasone Prescribing Information for other information on that product. Kyprolis in Combination with Lenalidomide and Dexamethasone

For the combination regimen with lenalidomide and dexamethasone, administer Kyprolis intravenously as a 0-minute infusion on two consecutive days, each week for three weeks followed by a 12-day rest period as shown in Table 3. Each 28-day period is considered one treatment cycle. The recommended starting dose of

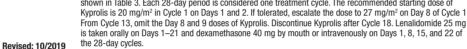
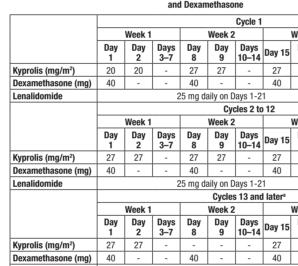


Table 3: Kyprolis Twice Weekly (10-Minute Infusion) in Combination with Lenalidomi



enalidomide 25 mg daily on Days 1-21 <sup>a</sup> Kyprolis is administered through Cycle 18, lenalidomide and dexamethasone continue thereafter. Continue treatment until disease progression or unacceptable toxicity occurs [see Dosage and Administration

(2.3)). Refer to the lenalidomide and dexamethasone Prescribing Information for other concomitant medications, such as the use of anticoagulant and antacid prophylaxis, that may be required with those agents.

Kyprolis Monotherapy r monotherapy, administer Kyprolis intravenously twice weekly as a 10-minute or 30-minute infusion depending on the regimen as described below.

20/27 mg/m<sup>2</sup> twice weekly regimen by 10-minute infusion

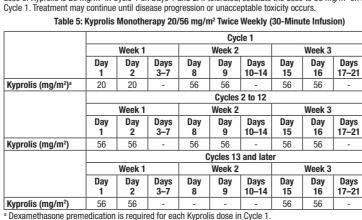
For monotherapy using the 20/27 mg/m<sup>2</sup> regimen, administer Kyprolis intravenously as a 10-minute infusion ee Clinical Studies (14,3)? In Cycles 1 through 12, administer Kyprolis on two consecutive days, each week for three weeks followed by a 12-day rest period as shown in Table 4. Each 28-day period is considered one treatment cycle. From Cycle 13, omit the Day 8 and 9 doses of Kyprolis (see Table 4). Premedicate with dexamethasone 4 mg orally or intravenously 30 minutes to 4 hours before each Kyprolis dose in Cycle 1, then as needed to help prevent infusion reactions *[see Dosage and Administration (2.1)]*. The recommended star

dose of Kyprolis is 20 mg/m<sup>2</sup> in Cycle 1 on Days 1 and 2. If tolerated, escalate the dose to 27 mg/m<sup>2</sup> on Day 8 of Cycle 1. Treatment may continue until disease progression or unacceptable toxicity occurs Table 4: Kyprolis Monotherapy 20/27 mg/m<sup>2</sup> Twice Weekly (10-Minute Infusion)



20/56 ma/m<sup>2</sup> twice weekly reaimen by 30-minute infusion

For monotherapy using the 20/56 mg/m<sup>2</sup> regimen, administer Kyprolis intravenously as a 30-mi [see Clinical Studies (14.3)]. In Cycles 1 through 12, administer Kyprolis on two consecutive days, each week or three weeks followed by a 12-day rest period as shown in Table 5. Each 28-day period is considered one treatment cycle. From Cycle 13, omit the Day 8 and 9 doses of Kyprolis (see Table 5). Premedicate with dexamethasone 8 mg orally or intravenously 30 minutes to 4 hours before each Kyprolis dose in Cycle 1, then as needed to help prevent infusion reactions *(see Dosage and Administration (2,1))*. The recommended starting f Kyprolis is 20 mg/m<sup>2</sup> in Cycle 1 on Days 1 and 2. If tolerated, escalate the dose to 56 mg/m<sup>2</sup> on Day 8 of





Modify dosing based on toxicity. Recommended actions and dose modifications for Kyprolis are presented in Table 6. Dose level reductions are presented in Table 7. See the lenalidomide and dexamethasone Prescribing

		Information respectively for dosing recommendations.				
		Table 6: Dose Modificat	ions for Toxicity <sup>a</sup> during Kyprolis Treatment			
		Hematologic Toxicity	Recommended Action			
ly or twice by a 13-day		<ul> <li>ANC less than 0.5 × 10<sup>o</sup>/L</li> </ul>	<ul> <li>Withhold dose         <ul> <li>If recovered to greater than or equal to 0.5 × 10<sup>9</sup>/L, continue at the same dose level</li> <li>For subsequent drops to less than 0.5 × 10<sup>9</sup>/L, follow the same recommendations as above and consider 1 dose level reduction when restarting Kyprolis<sup>a</sup></li> </ul> </li> </ul>			
orolis	s at a le 1.	<ul> <li>Febrile neutropenia ANC less than 0.5 × 10<sup>9</sup>/L and an oral temperature more than 38.5°C or two consecutive readings of more than 38.0°C for 2 hours</li> </ul>	Withhold dose     If ANC returns to baseline grade and fever resolves, resume at the same dose level			
ek 4 Jay 23	Days 24-28	<ul> <li>Platelets less than 10 × 10<sup>9</sup>/L or evidence of bleeding with thrombocytopenia [see Warnings and Precautions (5)]</li> </ul>	<ul> <li>Withhold dose         <ul> <li>If recovered to greater than or equal to 10 × 10<sup>9</sup>/L and/or bleeding is controlled, continue at the same dose level</li> <li>For subsequent drops to less than 10 × 10<sup>9</sup>/L, follow the same recommendations as above and consider 1 dose level reduction when restarting Kyprolis<sup>a</sup></li> </ul> </li> </ul>			
-		Renal Toxicity	Recommended Action			
ek 4 Jay 23	L Days 24-28	<ul> <li>Serum creatinine greater than or equal to 2 × baseline, or</li> <li>Creatinine clearance less than 15 mL/min, or creatinine clearance decreases to less than or equal</li> </ul>	<ul> <li>Withhold dose and continue monitoring renal function (serum creatinine or creatinine clearance)</li> <li>If attributable to Kyprolis, resume when renal function has recovered to within 25% of baseline; start at 1 dose level reduction<sup>a</sup></li> </ul>			
-	-	to 50% of baseline, or need for hemodialysis [see Warnings and Precautions (5)]	<ul> <li>If not attributable to Kyprolis, dosing may be resumed at the discretion of the physician</li> <li>For patients on hemodialysis receiving Kyprolis, the dose is to be administered after the hemodialysis procedure</li> </ul>			
ek 4	1	Other Non-hematologic Toxicity	Recommended Action			
)ay 23 -	Days 24-28 -	All other severe or life-threatening <sup>b</sup> non-hematological toxicities	<ul> <li>Withhold until resolved or returned to baseline</li> <li>Consider restarting the next scheduled treatment at 1 dose level reduction<sup>a</sup></li> </ul>			

ANC = absolute neutrophil cour See Table 7 for dose level reductions. <sup>b</sup> CTCAE Grade 3 and 4.

### Table 7: Dose Level Reductions for Kyprolis Toxicity

	Regimen	Dose	First Dose Reduction	Second Dose Reduction	Third Dose Reduction
	Kyprolis and Dexamethasone (once weekly)	70 mg/m <sup>2</sup>	56 mg/m <sup>2</sup>	45 mg/m <sup>2</sup>	36 mg/m <sup>2a</sup>
В,	Kyprolis and Dexamethasone, or Monotherapy (twice weekly)	56 mg/m <sup>2</sup>	45 mg/m <sup>2</sup>	36 mg/m <sup>2</sup>	27 mg/m <sup>2a</sup>
_	Kyprolis, Lenalidomide, and Dexamethasone, or Monotherapy (twice weekly)	27 mg/m <sup>2</sup>	20 mg/m <sup>2</sup>	15 mg/m <sup>2a</sup>	_

Note: Infusion times remain unchanged during dose reduction(s) <sup>a</sup> If toxicity persists, discontinue Kyprolis treatment

### 2.4 Dose Modifications for Use in Hepatic Impairment

For patients with mild or moderate hepatic impairment, reduce the dose of Kyprolis by 25%. Dosing commendation cannot be made in patients with severe hepatic impairment [see Use in Specific Populations (8.6) and Clinical Pharmacology (12.3)].

2.5 Dosing in Patients with End Stage Renal Disease

For patients with end stage renal disease who are on hemodialysis, administer Kyprolis after the hemodialysis procedure

# 2.6 Reconstitution and Preparation for Intravenous Administration

the use of closed system transfer devices with Kyprolis.

(approximately 5 minutes) and the solution is clear.

(based on the calculated total dose and infusion time).

Total time from reconstitution to administration should not exceed 24 hours.

For injection: 60 mg lyophilized cake or powder in single-dose vial for reconstitution

lew onset or worsening of pre-existing cardiac failure (e.g., congestive heart failure, pulmonary edema,

creased ejection fraction), restrictive cardiomyopathy, myocardial ischemia, and myocardial infarction

ncluding fatalities have occurred following administration of Kyprolis. Some events occurred in patients with

n randomized, open-label, multicenter trials for combination therapies, the incidence of cardiac failure events

Monitor patients for clinical signs or symptoms of cardiac failure or cardiac ischemia. Evaluate promptly if cardiac toxicity is suspected. Withhold Kyprolis for Grade 3 or 4 cardiac adverse events until recovery and consider

whether to restart Kyprolis at 1 dose level reduction based on a benefit/risk assessment (see Dosage and

While adequate hydration is required prior to each dose in Cycle 1, all patients should also be monitored for

appropriate in patients with baseline cardiac failure or who are at risk for cardiac failure [see Dosage and

In patients  $\geq$  75 years of age, the risk of cardiac failure is increased compared to patients < 75 years of age.

atients with New York Heart Association Class III and IV heart failure, recent myocardial infarction, conduct

abnormalities, angina, or arrhythmias uncontrolled by medications were not eligible for the clinical trials. These

(including blood pressure control and fluid management) prior to starting treatment with Kyprolis and remain

patients may be at greater risk for cardiac complications and should have a comprehensive medical assessment

evidence of volume overload, especially patients at risk for cardiac failure. Adjust total fluid intake as clinically

normal baseline ventricular function. In clinical studies with Kyprolis, these events occurred throughout the course of Kyprolis therapy. Death due to cardiac arrest has occurred within one day of Kyprolis administration.

Storage Conditions of Reconstituted Kyprolis

Room Temperature 15°C to 30°C (59°F to 86°F)

Refrigerated 2°C to 8°C (36°F to 46°F

DOSAGE FORMS AND STRENGTHS

WARNINGS AND PRECAUTIONS

was 8% [see Adverse Reactions (6.1)].

under close follow-up [see Use in Specific Populations (8.5)].

<sup>b</sup> 5% Dextrose Injection, USP.

Kyprolis is supplied as follows:

4 CONTRAINDICATIONS

5.1 Cardiac Toxicities

Administration (2.3)].

dministration (2.1)].

5.2 Acute Renal Failure

administer more than one dose from a vial.

matter is observed.

push or bolus.

Kyprolis vials contain no antimicrobial preservatives and are intended for single-dose only. Unopened vials o Kyprolis are stable until the date indicated on the package when stored in the original package at 2°C to 8°C (36°F to 46°F). The reconstituted solution contains carfilzomib at a concentration of 2 mg/mL. Read the complete preparation instructions prior to reconstitution. Parenteral drug products should be inspected visually for particulate matter and discoloration prior to administration, whenever solution and container permit.

Calculate the dose (mg/m²) and number of vials of Kyprolis required using the patient's BSA at baseline. Patients with a BSA greater than 2.2 m² should receive a dose based upon a BSA of 2.2 m². Dose

adjustments do not need to be made for weight changes of less than or equal to 20%. Aseptically reconstitute each Kyprolis vial only with Sterile Water for Injection, USP. Use a 21-gauge or

larger needle (0.8 mm or smaller external diameter needle) to reconstitute each vial by slowly injecting 29 mL (for 60 mg vial) Sterile Water for Injection, USP through the stopper and directing the Sterile Water

for Injection, USP onto the INSIDE WALL OF THE VIAL to minimize foaming. There is no data to support

Gently swirl and/or invert the vial slowly for about 1 minute, or until complete dissolution, DO NOT SHAKE

should be a clear, colorless solution and should not be administered if any discoloration or particulate

Discard any unused portion left in the vial. DO NOT pool unused portions from the vials. DO NOT

Kyprolis can be administered directly by intravenous infusion or optionally, administered in a 50 mL

to avoid foam generation. If foaming occurs, allow the solution to settle in the vial until foaming subsides

/isually inspect for particulate matter and discoloration prior to administration. The reconstituted product

to 100 mL intravenous bag containing <u>5% Dextrose Injection, USP</u>. Do not administer as an intravenous

When administering in an intravenous bag, use a 21-gauge or larger gauge needle (0.8 mm or smaller

external diameter needle) to withdraw the calculated dose [see Dosage and Administration (2)] from the

vial and dilute into 50 mL or 100 mL intravenous bag containing only 5% Dextrose Injection, USP

24 hours

4 hours

Stability<sup>a</sup> per Containe

Syringe

24 hours

4 hours

Intravenous Bac

(D5₩<sup>b</sup>)

4 hours

24 hours

The stabilities of reconstituted Kyprolis under various temperature and container conditions are shown in Table 8.

Table 8: Stability of Reconstituted Kyprolis

### Reconstitution/Preparation Steps: Remove vial from refrigerator just prior to use.

eek 3		Week 4			
Day 16			Days 23-28		
27	-	-	-		
-	-	40	-		
		-	-		
eek 3		Week 4			
Day 16	Days 17–21	Day 22	Days 23-28		
27	-	-	-		
-	-	40	-		
		-	-		
eek 3		Week 4			
Day 16	Days 17–21	Day 22	Days 23-28		
27	-	-	-		
		40			

	week 2	WEEK 4					
	Day 16	Days 17–21	Days 22–28				
	27	-	-				
a	s a 30-m	inute infu	sion				

16 17-21 22-28

16 17-21 22-28

4 5 8	Cases of acute renal failure have occurred in patients receiving Kyprolis. Some of these events have been fatal Renal insufficiency adverse events (including renal failure) have occurred in approximately 11% of patients treated with Kyprolis. Acute renal failure was reported more frequently in patients with advanced relapsed and refractory multiple myeloma who received Kyprolis montherapy. The risk of fatal renal failure was greater in patients with a baseline reduced estimated creatinine clearance (calculated using Cockcroft-Gault equation). Monitor renal function with regular measurement of the serum creatinine and/or estimated creatinine clearance Reduce or withhold dose as appropriate <i>[see Dosage and Administration (2.3)]</i> .
┥	5.3 Tumor Lysis Syndrome

Cases of TLS, including fatal outcomes, have been reported in patients who received Kyprolis. Patients with multiple myeloma and a high tumor burden should be considered to be at greater risk for TLS. Ensure that atients are well hydrated before administration of Kyprolis in Cycle 1, and in subsequent cycles as needed [see Dosage and Administration (2.1)]. Consider uric acid-lowering drugs in patients at risk for TLS. Monitor for idence of TLS during treatment and manage promptly, including interruption of Kyprolis until TLS is resolved [see Dosage and Administration (2.1)].

### 5.4 Pulmonary Toxicity

Acute Respiratory Distress Syndrome (ARDS), acute respiratory failure, and acute diffuse infiltrative pulmonary disease such as pneumonitis and interstitial lung disease have occurred in approximately 1% of patients receiving Kyprolis. Some events have been fatal. In the event of drug-induced pulmonary toxicity, discontinue Kyprolis [see Dosage and Administration (2.3)].

### 5.5 Pulmonary Hypertension

Pulmonary arterial hypertension was reported in approximately 1% of patients treated with Kyprolis and was Grade 3 or greater in less than 1% of patients. Evaluate with cardiac imaging and/or other tests as indicated. Withhold Kyprolis for pulmonary hypertension until resolved or returned to baseline and consider whether to restart Kyprolis based on a benefit/risk assessment [see Dosage and Administration (2.3)]. 5.6 Dyspnea

Dyspnea was reported in 28% of patients treated with Kyprolis and was Grade 3 or greater in 4% of patients valuate dyspnea to exclude cardiopulmonary conditions including cardiac failure and pulmonary syndromes. Stop Kyprolis for Grade 3 or 4 dyspnea until resolved or returned to baseline. Consider whether to restart Kyprolis ased on a benefit/risk assessment [see Dosage and Administration (2.3), Warnings and Precautions (5.1, 5.4), and Adverse Reactions (6.1)]. 5.7 Hypertension

Hypertension, including hypertensive crisis and hypertensive emergency, has been observed with Kyprolis. In a mized, open-label, multicenter trial evaluating KRd versus Rd, the incidence of hypertension events wa 17% in the KRd arm versus 9% in the Rd arm. In a randomized, open-label, multicenter trial of Kd versus Vd, the ncidence of hypertension events was 34% in the Kd arm versus 11% in the Vd arm. Some of these events have been fatal. It is recommended to control hypertension prior to starting Kyprolis. Monitor blood pressure regularly n all patients while on Kyprolis. If hypertension cannot be adequately controlled, withhold Kyprolis and evaluate. Consider whether to restart Kyprolis based on a benefit/risk assessment [see Dosage and Administration (2)].

# 5.8 Venous Thrombosis

Venous thromboembolic events (including deep venous thrombosis and pulmonary embolism) have been bserved with Kyprolis. In a randomized, open-label, multicenter trial evaluating KRd versus Rd (with hromboprophylaxis used in both arms), the incidence of venous thromboembolic events in the first 12 cvcles was 13% in the KRd arm versus 6% in the Rd arm. In a randomized, open-label, multicenter trial of Kd versus Vd, the incidence of venous thromboembolic events in months 1–6 was 9% in the Kd arm versus 2% in the Vd arm. With Kyprolis monotherapy, the incidence of venous thromboembolic events was 2% Thromboprophylaxis is recommended for patients being treated with the combination of Kyprolis with

lexamethasone or with lenalidomide plus dexamethasone. The thromboprophylaxis regimen should be based on an assessment of the patient's underlying risks.

Patients using oral contraceptives or a hormonal method of contraception associated with a risk of thrombosis should consider an alternative method of effective contraception during treatment with Kyprolis in combination with dexamethasone or lenalidomide plus dexamethasone [see Use in Specific Populations (8.3)]. 5.9 Infusion Reactions

Infusion reactions, including life-threatening reactions, have occurred in patients receiving Kyprolis. Signs and symptoms include fever, chills, arthralgia, myalgia, facial flushing, facial edema, laryngeal edema, vomiting, weakness, shortness of breath, hypotension, syncope, chest high thess, or angina. These reactions can occur immediately following or up to 24 hours after administration of Kyprolis. Administer dexamethasone prior to Kyprolis to reduce the incidence and severity of infusion reactions [see Dosage and Administration (2)]. Inform patients of the risk and of symptoms and to contact a physician immediately if symptoms of an infusion reaction occur. 5.10 Hemorrhage

Fatal or serious cases of hemorrhage have been reported in patients treated with Kyprolis. Hemorrhagic events have included gastrointestinal, pulmonary, and intracranial hemorrhage and epistaxis. The bleeding can be spontaneous, and intracranial hemorrhage has occurred without trauma. Hemorrhage has been reported in patients having either low or normal platelet counts. Hemorrhage has also been reported in patients who were not on antiplatelet therapy or anticoagulation. Promptly evaluate signs and symptoms of blood loss. Reduce or withhold dose as appropriate [see Dosage and Administration (2.3) and Adverse Reactions (6.1)]. 5.11 Thrombocytopenia

Kyprolis causes thrombocytopenia with platelet nadirs observed between Day 8 and Day 15 of each 28-day cycle, with recovery to baseline platelet count usually by the start of the next cycle [see Adverse Reactions (6.1)]. Thrombocytopenia was reported in approximately 32% of patients in clinical trials with Kyprolis. Monitor platelet counts frequently during treatment with Kyprolis. Reduce or withhold dose as appropriate [see Dosage and Administration (2.3)]. Hemorrhage may occur [see Adverse Reactions (6.1) and Warnings and Precautions (5.10)]. 5.12 Hepatic Toxicity and Hepatic Failure

Cases of hepatic failure, including fatal cases, have been reported (< 1%) during treatment with Kyprolis. Kyprolis can cause increased serum transaminases. Monitor liver enzymes regularly, regardless of baseline values. Reduce or withhold dose as appropriate [see Dosage and Administration (2.3) and Adverse Reactions (6.1)]. 5.13 Thrombotic Microangiopathy

# Cases of thrombotic microangiopathy, including thrombotic thrombocytopenic purpura/hemolytic uremic

syndrome (TTP/HUS), have been reported in patients who received Kyprolis. Some of these events have been fatal. Monitor for signs and symptoms of TTP/HUS. If the diagnosis is suspected, stop Kyprolis and evaluate. If the diagnosis of TTP/HUS is excluded. Kyprolis may be restarted. The safety of reinitiating Kyprolis therapy in patients previously experiencing TTP/HUS is not known *[see Dosage and Administration (2.3)*]. 5.14 Posterior Reversible Encephalopathy Syndrome Cases of posterior reversible encephalopathy syndrome (PRES) have been reported in patients receiving Kyprolis. PRES, formerly termed Reversible Posterior Leukoencephalopathy Syndrome (RPLS), is a neurological disorder which can present with seizure, headache, lethargy, confusion, blindness, altered consciousness, and other visual and neurological disturbances, along with hypertension, and the diagnosis is confirmed by neuro-radiological

maging (MRI). Discontinue Kyprolis if PRES is suspected and evaluate. The safety of reinitiating Kyprolis therapy in patients previously experiencing PRES is not known. 5.15 Increased Fatal and Serious Toxicities in Combination with Melphalan and Prednisone in Newly Diagnosed Transplant-Ineligible Patients

n a clinical trial of 955 transplant-ineligible patients with newly diagnosed multiple myeloma randomized to Kyprolis (20/36 mg/m<sup>2</sup> by 30-minute infusion twice weekly for four of each six-week cycle), melphalan and orednisone (KMP) or bortezomib, melphalan and prednisone (VMP), a higher incidence of fatal adverse reactions 7% versus 4%) and serious adverse reactions (50% versus 42%) were observed in the KMP arm compared to patients in the VMP arm, respectively. Patients in the KMP arm were observed to have a higher incidence of any prade adverse reactions involving cardiac failure (11% versus 4%), hypertension (25% versus 8%), acute renal ailure (14% versus 6%), and dyspnea (18% versus 9%). This study did not meet its primary outcome measure of superiority in progression-free survival (PFS) for the KMP arm. Kyprolis in combination with melphalan and prednisone is not indicated for transplant-ineligible patients with newly diagnosed multiple myeloma. 5.16 Embryo-Fetal Toxicity

Based on the mechanism of action and findings in animals, Kyprolis can cause fetal harm when administered to a pregnant woman. Carfilzomib administered intravenously to pregnant rabbits during organogenesis at a dose ately 40% of the clinical dose of 27 mg/m<sup>2</sup> based on BSA caused post-implantation loss and a decrease in fetal weight *[see Use in Specific Populations (8.1)]*.

Females of reproductive potential should avoid becoming pregnant while being treated with Kyprolis. Advise females of reproductive potential that they must use contraception during treatment with Kyprolis and for 6 months following the final dose. Advise males with female sexual partners of reproductive potential that they must use contraception during treatment with Kyprolis and for 3 months following the final dose. If Kyprolis is used during pregnancy or if the patient becomes pregnant during Kyprolis treatment, the patient should be apprised of the potential risk to the fetus [see Use in Specific Populations (8.1, 8.3) and Nonclinical Toxicology (13.1)]. 6 ADVERSE REACTIONS

- The following clinically significant adverse reactions are discussed in greater detail in other sections of the labeling: • Cardiac Toxicities [see Warnings and Precautions (5.1)]
- Acute Renal Failure [see Warnings and Precautions (5.2)]
- Tumor Lysis Syndrome [see Warnings and Precautions (5.3)]
- Pulmonary Toxicity [see Warnings and Precautions (5.4)]
- Pulmonary Hypertension [see Warnings and Precautions (5.5)] • Dyspnea [see Warnings and Precautions (5.6)]
- Hypertension [see Warnings and Precautions (5.7)]
- Venous Thrombosis [see Warnings and Precautions (5.8)]
- Infusion Reactions [see Warnings and Precautions (5.9)]
- Hemorrhage [see Warnings and Precautions (5.10)]
- Thrombocytopenia [see Warnings and Precautions (5.11)]
- Hepatic Toxicity and Hepatic Failure [see Warnings and Precautions (5.12)]
- Thrombotic Microangiopathy [see Warnings and Precautions (5.13)]

 Posterior Reversible Encephalopathy Syndrome [see Warnings and Precautions (5.14)] • Increased Fatal and Serious Toxicities in Combination with Melphalan and Prednisone in Newly Diagnosed Transplant-Ineligible Patients *[see Warnings and Precautions (5.15)]* 

6.1 Clinical Trials Experience

Because clinical trials are conducted under widely varying conditions, adverse reaction rates observed in the clinical trials of a drug cannot be directly compared with rates in the clinical trials of another drug and may not reflect the rates observed in medical practice.

Safety Experience with Kyprolis in Combination with Lenalidomide and Dexamethasone in Patients with Multiple Myeloma The safety of Kyprolis in combination with lenalidomide and devamethasone (KBd) was evaluated in an open-label randomized study in patients with relapsed multiple myeloma. Details of the study treatment are described in Section 14.1. The median number of cycles initiated was 22 cycles for the KRd arm and 14 cycles for the Rd arm.

Deaths due to adverse reactions within 30 days of the last dose of any therapy in the KRd arm occurred in 15/392 (12%) patients compared with 42/389 (11%) patients who died due to adverse events within 30 days of the last dose of any Rd therapy. The most common cause of deaths occurring in patients (%) in the two arms (KRd versus Rd) included infection 12 (3%) versus 11 (3%), cardiac 10 (3%) versus 9 (2%), and other adverse reactions 23 (6%) versus 22 (6%). Serious adverse reactions were reported in 65% of the patients in the KRd arm and 57% of the patients in the Rd arm. The most common serious adverse reactions reported in the KRd arm as compared with the Rd arm were pneumonia (17% versus 13%), respiratory tract infection (4% versus 2%), pyrexia (4% versus 3%), and pulmonary embolism (3% versus 2%). In patients treated with Kyprolis, 47% were 65 and over and 11% were To years and over. The incidence of serious adverse events was 57% in patients < 65 years of age, 73% in patients 65 to 74 years of age, and 81% in patients  $\geq$  75 years of age [see Warnings and Precautions (5.1) and Use in Specific Populations (8.5)). Discontinuation due to any adverse reaction occurred in 33% in the KRd arm versus 30% in the Rd arm. Adverse reactions leading to discontinuation of Kyprolis occurred in 12% of patients and the most common reactions included pneumonia (1%), myocardial infarction (0.8%), and upper respiratory tract infection (0.8%). The incidence of cardiac failure events was 7% in the KRd arm *versus* 4% in the Rd arm.

Common Adverse Reactions ( $\geq 10\%$ ) The adverse reactions in the first 12 cycles of therapy that occurred at a rate of 10% or greater in the KRd arm

are presented in Table 9. Table 9: Most Common Adverse Reactions (≥ 10% in the KRd Arm) Occurring in Cycles 1–12

(20/27 mg/m <sup>2</sup> Regimen in Combi	Dyspnea					
			ckamethasone	9	Cough <sup>e</sup>	
	KRd Arm (N = 392) n (%)		Rd Arm (N = 389) n (%)		Vascular Disorders	
Adverse Reactions by Body System					Hypertension <sup>f</sup>	
Auverse headlions by bouy system					Kd = Kyprolis and dexamethasone; $Vd = bo$	
	Any Grade	≥ Grade 3	Any Grade	≥ Grade 3	<sup>a</sup> Thrombocytopenia includes platelet count	
Blood and Lymphatic System Disorders		<u></u>			<sup>b</sup> Peripheral neuropathies includes peripheral	
Anemia	138 (35)	53 (14)	127 (33)	47 (12)	motor neuropathy.	
Neutropenia	124 (32)	104 (27)	115 (30)	89 (23)	<ul> <li><sup>c</sup> See Clinical Studies (14.2).</li> <li><sup>d</sup> Dyspnea includes dyspnea and dyspnea e</li> </ul>	
Thrombocytopenia	100 (26)	58 (15)	75 (19)	39 (10)	<ul> <li>Cough includes cough and productive cough</li> </ul>	
Gastrointestinal Disorders					<sup>f</sup> Hypertension includes hypertension, hy	
Diarrhea	119 (30)	8 (2)	106 (27)	12 (3)	The event rate of $\geq$ Grade 2 peripheral neuro	
Constipation	68 (17)	0 (0)	55 (14)	1 (0)	in the Vd arm.	
Nausea	63 (16)	1 (0)	43 (11)	3 (1)	Adverse Reactions Occurring at a Frequenc	
General Disorders and Administration Site Co	nditions				Blood and lymphatic system disorder	
Fatigue	113 (29)	23 (6)	107 (28)	20 (5)	thrombotic microangiopathy, thrombotic	
Pyrexia	93 (24)	5 (1)	64 (17)	1 (0)	Cardiac disorders: atrial fibrillation, car	
Edema peripheral	59 (15)	3 (1)	48 (12)	2 (1)	infarction, myocardial ischemia, palpitat	
Asthenia	54 (14)	11 (3)	49 (13)	7 (2)	• Ear and labyrinth disorders: tinnitus	

Adverse Reactions by Body System	KRd / (N = 3 n (%	392)	Rd Arm (N = 389) n (%)	
	Any Grade	≥ Grade 3	Any Grade	≥ Grade 3
ections and Infestations				
Upper respiratory tract infection	87 (22)	7 (2)	54 (14)	4 (1)
Bronchitis	55 (14)	5 (1)	40 (10)	2 (1)
Viral upper respiratory tract infection	55 (14)	0 (0)	44 (11)	0 (0)
Pneumoniaª	54 (14)	35 (9)	43 (11)	27 (7)
tabolism and Nutrition Disorders				
Hypokalemia	78 (20)	22 (6)	35 (9)	12 (3)
Hypocalcemia	55 (14)	10 (3)	39 (10)	5 (1)
Hyperglycemia	43 (11)	18 (5)	33 (9)	15 (4)
sculoskeletal and Connective Tissue D	isorders			
Muscle spasms	92 (24)	3 (1)	75 (19)	3 (1)
Back pain	41 (11)	4 (1)	54 (14)	6 (2)
rvous System Disorders				
Peripheral neuropathies <sup>b</sup>	43 (11)	7 (2)	39 (10)	4 (1)
ychiatric Disorders		·		
Insomnia	64 (16)	6 (2)	51 (13)	8 (2)
spiratory, Thoracic and Mediastinal Dis	orders			
Cough <sup>c</sup>	93 (24)	2 (1)	54 (14)	0 (0)
Dyspnea <sup>d</sup>	71 (18)	8 (2)	61 (16)	6 (2)
in and Subcutaneous Tissue Disorders				
Rash	45 (12)	5 (1)	54 (14)	5 (1)
scular Disorders				
Embolic and thrombotic eventse	49 (13)	16 (4)	23 (6)	9 (2)
Hypertension <sup>f</sup>	41 (11)	12 (3)	15 (4)	4 (1)

KRd = Kyprolis, lenalidomide, and dexamethasone; Rd = lenalidomide and dexamethasone Pneumonia includes pneumonia and bronchopneumonia. Peripheral neuropathies includes peripheral neuropathy, peripheral sensory neuropathy, and peripheral motor neuropathy

Cough includes cough and productive cough

Dyspinea includes dyspinea and dyspinea exertional. Embolic and thrombotic events, venous includes deep vein thrombosis, pulmonary embolism, thrombophlebitis superficial, thrombophlebitis, venous thrombosis limb, post thrombotic syndrome, venous thrombosis. Hypertension includes hypertension, hypertensive crisis. There were 274 (70%) patients in the KRd arm who received treatment beyond Cycle 12. There were no new clinically relevant adverse reactions that emerged in the later treatment cycles.

Adverse Reactions Occurring at a Frequency of < 10% Blood and lymphatic system disorders: febrile neutropenia, lymphopenia Cardiac disorders: cardiac arrest, cardiac failure, cardiac failure congestive, myocardial infarction

- myocardial ischemia, pericardial effusion · Ear and labyrinth disorders: deafness, tinnitus
- Eye disorders: cataract, vision blurred
- · Gastrointestinal disorders: abdominal pain, abdominal pain upper, dyspepsia, gastrointestinal hemorrhage,
- General disorders and administration site conditions: chills, infusion site reaction, multi-organ failure, pain • Infections and infestations: clostridium difficile colitis, influenza, lung infection, rhinitis, sepsis, urinary tract infection, viral infection
- Metabolism and nutrition disorders: dehydration, hyperkalemia, hyperuricemia, hypoalbuminemia, hyponatremia, tumor lysis syndrome
- Musculoskeletal and connective tissue disorders: muscular weakness, myalgia • Nervous system disorders: hypoesthesia, intracranial hemorrhage, paresthesia
- Psychiatric disorders: anxiety, delirium Renal and urinary disorders: renal failure, renal failure acute, renal impairment
- Respiratory, thoracic and mediastinal disorders: dysphonia, epistaxis, oropharyngeal pain, pulmonary mbolism, pulmonary edema, pulmonary hemorrhage
- Skin and subcutaneous tissue disorders: erythema, hyperhidrosis, pruritus • Vascular disorders: deep vein thrombosis, hemorrhage, hypotension

Grade 3 and higher adverse reactions that occurred during Cycles 1-12 with a substantial difference ( $\geq 2\%$ ) between the two arms were neutropenia, thrombocytopenia, hypokalemia, and hypophosphatem Laboratory Abnormalities

Table 10 describes Grade 3–4 laboratory abnormalities reported at a rate of  $\geq$  10% in the KRd arm for patients who received combination therapy.

Table 10: Grade 3–4 Laboratory Abnormalities (≥ 10% in the KRd Arm) in Cycles 1-12 (20/27 mg/m² Regimen in Combination with Lenalidomide and Dexamethasone)

Laboratory Abnormality	KRd (N = 392) n (%)	Rd (N = 389) n (%)					
Decreased lymphocytes	182 (46)	119 (31)	_				
Decreased absolute neutrophil count	152 (39)	141 (36)					
Decreased phosphorus	122 (31)	106 (27)					
Decreased platelets	101 (26)	59 (15)					
Decreased total white blood cell count	97 (25)	71 (18)					
Decreased hemoglobin	58 (15)	68 (18)					
Increased glucose	53 (14)	30 (8)					
Decreased potassium	41 (11)	23 (6)					
Pd - Kunrolia, lopplidomido, and dovernothesone: Pd - lopplidomido and dovernothesone							

Kyprolis, lenalidomide, and dexamethasone; Rd = lenalidomide and dexamet Safety Experience with Kyprolis in Combination with Dexamethasone in Patients with Multiple Myeloma The safety of Kyprolis in combination with dexamethasone was evaluated in two open-label, randomized trials (ENDEAVOR and A.R.R.O.W.) [see Clinical Studies (14.2)].

ENDEAVOR evaluated patients with relapsed or refractory multiple myeloma. The study treatment is described in Section 14.2. Patients received treatment for a median duration of 48 weeks in the twice weekly blis/dexamethasone (Kd) 20/56 mg/m<sup>2</sup> arm and 27 weeks in the bortezomib/dexamethasone (Vd) arm. Deaths due to adverse reactions within 30 days of last study treatment occurred in 32/463 (7%) patients in the Kd arm and 21/456 (5%) patients in the Vd arm. The causes of death occurring in patients (%) in the two arms (Kd versus Vd) included cardiac 4 (1%) versus 5 (1%), infections 8 (2%) versus 8 (2%), disease progression 7 (2%) versus 4 (1%), pulmonary 3 (1%) versus 2 (< 1%), renal 1 (< 1%) versus 0 (0%), and other adverse events 9 (2%) versus 2 (< 1%). Serious adverse reactions were reported in 59% of the patients in the Kd arm and 40% of the patients in the Vd arm. In both treatment arms, pneumonia was the most commonly reported serious adverse reaction (8% versus 9%). In patients treated with Kyprolis, 52% were 65 and over and 17% were 75 and over. The incidence of serious adverse events was 54% in patients < 65 years of age, 60% ir patients 65 to 74 years of age, and 69% in patients  $\geq$  75 years of age [see Warnings and Precautions (5.1) and Use in Specific Populations (8.5)]. Discontinuation due to any adverse reaction occurred in 29% in the Kd arm versus 26% in the Vd arm. The most common reaction leading to discontinuation was cardiac failure in the Kd arm (n = 8, 2%) and peripheral neuropathy in the Vd arm (n = 22, 5%). The incidence of cardiac failure events was 11% in the Kd arm *versus* 3% in the Vd arm.

Common Adverse Reactions (> 10%) Adverse reactions in the first 6 months of therapy that occurred at a rate of 10% or greater in the Kd arm are

# Table 11: Most Common Adverse Reactions (≥ 10% in the Kd Arm) Occurring in Months 1–6

# (20/56 mg/m<sup>2</sup> Regimen in Combination with Dex (N = 463) dverse Reactions by Body Sys Any Grade $\geq$ Grade 3 od and Lymphatic System Di ointestinal Diso Peripheral eder ections and Infestati Upper respiratory tract infectior uloskeletal and Connectiv Muscle spasms Back pair Vervous System Disorde Peripheral neuro ychiatric Disorders espiratory, Thoracic and Vascular Disorde 83 (18) Kd = Kyprolis and dexamethasone; Vd = bortezomib and dexamethasone

Thrombocytopenia includes platelet count decreased and thrombocytopenia <sup>b</sup> Peripheral neuropathies includes peripheral neuropathy, peripheral sensory neuropathy, and peripheral ° See Clinical Studies (14.2).

Dyspnea includes dyspnea and dyspnea exertional. Cough includes cough and productive cough. <sup>f</sup> Hypertension includes hypertension, hypertensive crisis, and hypertensive emergency.

The event rate of  $\geq$  Grade 2 peripheral neuropathy in the Kd arm was 7% (95% CI: 5, 9) versus 35% (95% CI: 31, 39) in the Vd arm.

infarction, myocardial ischemia, palpitations, tachycardia

Adverse Reactions Occurring at a Frequency of < 10% • Blood and lymphatic system disorders: febrile neutropenia, leukopenia, lymphopenia, neutropenia,

rombotic microangiopathy, thrombotic thrombocytopenic purpura

amethasone)						
Vd (N = 456) n (%)						
Any Grade	≥ Grade 3					
112 (25)	43 (9)					
112 (25)	64 (14)					
149 (33)	27 (6)					
68 (15)	3 (1)					
113 (25)	6 (1)					
33 (7)	3 (1)					
126 (28)	25 (6)					
52 (11)	3 (1)					
65 (14)	13 (3)					
62 (14)	3 (1)					
55 (12)	3 (1)					
25 (6)	2 (0)					
23 (5)	3 (1)					
61 (13)	10 (2)					
39 (9)	2 (0)					
170 (37)	23 (5)					
	(					
116 (25)	10 (2)					
00 (45)	0.(0)					
69 (15)	8 (2)					
61 (13)	2 (0)					
33 (7)	12 (3)					
33(1)	12 (3)					

• Cardiac disorders: atrial fibrillation. cardiac arrest, cardiac failure, cardiac failure congestive, myocardial

Eve disorders: cataract, vision blurred

- Gastrointestinal disorders: abdominal pain, abdominal pain upper, dyspepsia, gastrointestinal hemorrhage,
- General disorders and administration site conditions: chest pain, chills, influenza like illness, infusion site reactions (including inflammation, pain, and erythema), malaise, pair
- · Hepatobiliary disorders: cholestasis, hepatic failure, hyperbilirubinemia
- Immune system disorders: drug hypersensitivity • Infections and infestations: bronchopneumonia, gastroenteritis, influenza, lung infection, nasopharyngitis,
- pneumonia, rhinitis, sepsis, urinary tract infection, viral infection • Metabolism and nutrition disorders: decreased appetite, dehydration, hypercalcemia, hyperkalemia, hyperuricemia, hypoalbuminemia, hypocalcemia, hypomagnesemia, hyponatremia, hypophosphatemia, tumor
- vsis syndrome Musculoskeletal and connective tissue disorders: muscular weakness, musculoskeletal chest pain,
- sculoskeletal pain, myalgia Nervous system disorders: cerebrovascular accident, dizziness, hypoesthesia, paresthesia, posterior
- eversible encephalopathy syndrome Psychiatric disorders: anxiety
- · Renal and urinary disorders: renal failure, renal failure acute, renal impairment
- Respiratory, thoracic and mediastinal disorders: acute respiratory distress syndrome, dysphonia, epistaxis, interstitial lung disease, oropharyngeal pain, pneumonitis, pulmonary embolism, pulmonary edema, pulmonary hypertension, wheezing
- Skin and subcutaneous tissue disorders: erythema, hyperhidrosis, pruritus, rash
- · Vascular disorders: deep vein thrombosis, flushing, hypotension

Laboratory Abnormalities

Table 12 describes Grade 3–4 laboratory abnormalities reported at a rate of  $\ge$  10% in the Kd arm. Table 12: Grade 3–4 Laboratory Abnormalities (≥ 10%) in Months 1–6 (20/56 mg/m<sup>2</sup> Regimen in

Combination with Dexamethasone)					
Laboratory Abnormality	Kd (N = 463) n (%)	Vd (N = 456) n (%)			
Decreased lymphocytes	249 (54)	180 (40)			
Increased uric acid	244 (53)	198 (43)			
Decreased hemoglobin	79 (17)	68 (15)			
Decreased platelets	85 (18)	77 (17)			
Decreased phosphorus	74 (16)	61 (13)			
Decreased creatinine clearance <sup>a</sup>	65 (14)	49 (11)			
Increased potassium	55 (12)	21 (5)			

Kd = Kyprolis and dexamethasone; Vd = bortezomib and dexamethasone <sup>a</sup> Calculated using the Cockcroft-Gault formula.

A.R.R.O.W. evaluated patients with relapsed and refractory multiple myeloma. The study treatment is described in Section 14.2. Patients received treatment for a median duration of 38 weeks in the once weekly Kd 20/70 mg/m<sup>2</sup> arm and 29.1 weeks in the twice weekly Kd 20/27 mg/m<sup>2</sup> arm of A.R.R.O.W.. The safety profile for the once weekly Kd 20/70 mg/m<sup>2</sup> regimen was similar to the twice weekly Kd 20/27 mg/m<sup>2</sup> regimen. Deaths due to adverse reactions within 30 days of last study treatment occurred in 22/238 (9%) patients in the Kd 20/70 mg/m<sup>2</sup> arm and 18/235 (8%) patients in the Kd 20/27 mg/m<sup>2</sup> arm. The most frequent fatal adverse reactions occurring in patients (%) in the two arms (once weekly Kd 20/70 mg/m<sup>2</sup> versus twice weekly Kd 20/27 mg/m<sup>2</sup>) were sepsis 2 (< 1%) versus 2 (< 1%), septic shock 2 (< 1%) versus 1 (< 1%), and infection 2 (< 1%) versus 0 (0%). Serious adverse reactions were reported in 43% of the patients in the Kd 20/70 mg/m<sup>2</sup> arm and 41% of the patients in the Kd 20/27 mg/m<sup>2</sup> arm. In both treatment arms, pneumonia was the most commonly reported serious adverse reaction (8% *versus* 7%). In patients treated with once weekly Kd 20/70 mg/m<sup>2</sup>, 57% were 65 and over and 19% were 75 and over. The incidence of serious adverse events was 37% in patients < 65 years of age, 50% in patients 65 to 74 years of age, and 44% in patients  $\geq$  75 years of age [see Warnings and Precautions (5.1) and Use in Specific Populations (8.5)]. Discontinuation due to any adverse reaction occurred in 13% in the Kd 20/70 mg/m<sup>2</sup> arm versus 12% in the Kd 20/27 mg/m<sup>2</sup> arm. The most common reaction leading to discontinuation was acute kidney injury (2% versus 2%). The incidence of cardiac failure events was 3.8% in the once weekly Kd 20/70 mg/m<sup>2</sup> arm *versus* 5.1% in the twice weekly

Kd 20/27 mg/m<sup>2</sup> arm. Common Adverse Reactions (≥ 10%)

Adverse reactions that occurred at a rate of 10% or greater in either Kd arm is presented in Table 13. Table 13: Most Common Adverse Reactions ( $\geq$  10% in either Kd Arm)

Adverse Reactions by Body System	20/70 (N =	reekly Kd mg/m² = 238) (%)	Twice weekly Kd 20/27 mg/m <sup>2</sup> (N = 235) n (%)	
	Any Grade	$\geq$ Grade 3	Any Grade	$\geq$ Grade 3
Blood and Lymphatic System Disorder	S			
Anemia <sup>a</sup>	64 (27)	42 (18)	76 (32)	42 (18)
Thrombocytopenia <sup>b</sup>	53 (22)	26 (11)	41 (17)	27 (12)
Neutropenia <sup>c</sup>	30 (13)	21 (9)	27 (12)	17 (7)
Gastrointestinal Disorders				
Diarrhea	44 (19)	2 (1)	47 (20)	3 (1)
Nausea	34 (14)	1 (< 1)	26 (11)	2 (1)
General Disorders and Administration	Site Conditions			
Pyrexia	55 (23)	2 (1)	38 (16)	4 (2)
Fatigue	48 (20)	11 (5)	47 (20)	5 (2)
Asthenia	24 (10)	3 (1)	25 (11)	2 (1)
Peripheral edema	18 (8)	0 (0)	25 (11)	2 (1)
Infections and Infestations				
Respiratory tract infection <sup>d</sup>	70 (29)	7 (3)	79 (34)	7 (3)
Pneumonia	28 (12)	24 (10)	20 (9)	16 (7)
Bronchitis	27 (11)	2 (1)	25 (11)	5 (2)
Musculoskeletal and Connective Tissu	e Disorders			-
Back pain	28 (12)	2 (1)	28 (12)	4 (2)
Nervous System Disorders	· · · · · · · · · · · · · · · · · · ·		•	
Headache	25 (11)	1 (< 1)	23 (10)	1 (< 1)
Psychiatric Disorders				
Insomnia	35 (15)	2 (1)	47 (20)	0 (0)
Respiratory, Thoracic and Mediastinal	Disorders			
Cough <sup>e</sup>	37 (16)	2 (1)	31 (13)	0 (0)
Dyspnea <sup>f</sup>	28 (12)	1 (< 1)	26 (11)	2 (1)
Vascular Disorders				
Hypertension <sup>9</sup>	51 (21)	13 (6)	48 (20)	12 (5)
Kd = Kyprolis and dexamethasone				

Anemia includes anemia, hematocrit decreased, and hemoglobin decreased

rombocytopenia includes platelet count decreased and thrombocytopenia.

Neutropenia includes neutrophil count decreased and neutropenia. Respiratory tract infection includes respiratory tract infection, lower respiratory tract infection, upper respiratory tract infection, and viral upper respiratory tract infection.

Cough includes cough and productive cough.

Dyspnea includes dyspnea and dyspnea exertional. cludes hypertension and hypertensive crisis

- Adverse Reactions Occurring at a Frequency of < 10%
- · Blood and lymphatic system disorders: febrile neutropenia, leukopenia, lymphopenia, neutropenia,
- Cardiac disorders: atrial fibrillation, cardiac arrest, cardiac failure, cardiac failure congestive, myocardial infarction, myocardial ischemia, palpitations, pericardial effusion, tachycardia Ear and labyrinth disorders: tinnitus
- Eve disorders: cataract, vision blurred
- Gastrointestinal disorders: abdominal pain, abdominal pain upper, constipation, dyspepsia,
- toothache, vomiting
- General disorders and administration site conditions: chest pain, chills, influenza like illness, infusion site reactions (including inflammation, pain, and ervthema), malaise, pain Hepatobiliary disorders: cholestasis, hepatic failure, hyperbilirubinemia
- Infections and infestations: clostridium difficile colitis, gastroenteritis, influenza, lung infection,
- pharyngitis, rhinitis, sepsis, septic shock, urinary tract infection, viral infection
- Metabolism and nutrition disorders: decreased appetite, dehydration, hypercalcemia, hyperglycemia, hyperkalemia, hyperuricemia, hypoalbuminemia, hypocalcemia, hypomagnesemia, hyponatremia,
- hypophosphatemia, tumor lysis syndrome Musculoskeletal and connective tissue disorders: muscle spasms, muscular weakness, musculoskeletal
- chest pain, musculoskeletal pain, myalgia Nervous system disorders: cerebrovascular accident, dizziness, paresthesia, peripheral neuropathy
- Psychiatric disorders: anxiety, delirium
- Renal and urinary disorders: acute kidney injury, renal failure, renal impairment
- Respiratory, thoracic and mediastinal disorders: acute respiratory distress syndrome, dysphonia, epistaxis, interstitial lung disease, oropharyngeal pain, pneumonitis, pulmonary hemorrhage, pulmonary embolism, pulmonary hypertension, pulmonary edema, wheezing
- Skin and subcutaneous tissue disorders: erythema, hyperhidrosis, pruritus, rash
- Vascular disorders: deep vein thrombosis, flushing, hypotensior

Safety Experience with Kyprolis in Patients with Multiple Myeloma who Received Monotherapy The safety of Kyprolis, dosed at 20/27 mg/m<sup>2</sup> by up to 10-minute infusion, was evaluated in clinical trials in which 598 patients with relapsed and/or refractory myeloma received Kyprolis monotherapy starting with the 20 mg/m<sup>2</sup> dose in Cycle 1, Day 1 and escalating to 27 mg/m<sup>2</sup> on Cycle 1, Day 8 or Cycle 2, Day 1. Premedication with dexamethasone 4 mg was required before each dose in Cycle 1 and was optional for subsequent cycles. The median age was 64 years (range 32–87), and approximately 57% were male. The patients received a median of 5 (range 1–20) prior regimens. The median number of cycles initiated was 4 (range 1–35).

Serious adverse reactions, regardless of causality, were reported in 50% of patients in the pooled Kyprolis monotherapy studies (N = 598). The most common serious adverse reactions were: pneumonia (8%), acute renal failure (5%), disease progression (4%), pyrexia (3%), hypercalcemia (3%), congestive heart failure (3%), multiple myeloma (3%), anemia (2%), and dyspnea (2%). In patients treated with Kyprolis, 49% were 65 and over, while 16% were 75 and over. The incidence of serious adverse events was 44% in patients < 65 years of age, 55% in patients 65 to 74 years of age, and 56% in patients  $\geq$  75 years of age *[see Warnings and Precautions (5.1) and* Use in Specific Populations (8.5)

Deaths due to adverse reactions within 30 days of the last dose of Kyprolis occurred in 30/598 (5%) patients receiving Kyprolis monotherapy. These adverse reactions were related to cardiac disorders in 10 (2%) patients nfections in 8 (1%) patients, renal disorders in 4 (< 1%) patients, and other adverse reactions in 8 (1%) patients. In a randomized trial comparing Kyprolis as a single agent *versus* corticosteroids with optional oral cyclophosphamide for patients with relapsed and refractory multiple myeloma, mortality was higher in the batients treated with Kyprolis in comparison to the control arm in the subgroup of 48 patients  $\geq$  75 years of age. The most common cause of discontinuation due to an adverse reaction was acute renal failure (2%).

Safety of Kyprolis monotherapy dosed at 20/56 mg/m<sup>2</sup> by 30-minute infusion was evaluated in a multicenter. open-label study in patients with relapsed and/or refractory multiple myeloma. The study treatment is described in Section 14.3. The patients received a median of 4 (range 1-10) prior regimens.

The common adverse reactions occurring at a rate of 20% or greater with Kyprolis monotherapy are presented

Table 14: Most Common Adverse Reactions (≥ 20%) with Kyprolis Monotherapy

Adverse Reactions	by 30-min	mg/m² ute infusion = 24)	20/27 mg/m <sup>2</sup> by 2- to 10-minute infusion (N = 598)			
	Any Grade n (%)	Grade 3-5 n (%)	Any Grade n (%)	Grade 3-5 n (%)		
Fatigue	14 (58)	2 (8)	238 (40)	25 (4)		
Dyspnea <sup>a</sup>	14 (58)	2 (8)	202 (34)	21 (4)		
Pyrexia	14 (58)	0	177 (30)	11 (2)		
Thrombocytopenia	13 (54)	13 (54)	220 (37)	152 (25)		
Nausea	13 (54)	0	211 (35)	7 (1)		
Anemia	10 (42)	7 (29)	291 (49)	141 (24)		
Hypertension <sup>b</sup>	10 (42)	3 (13)	90 (15)	22 (4)		
Chills	9 (38)	0	73 (12)	1 (< 1)		
Headache	8 (33)	0	141 (24)	7 (1)		
Cough <sup>c</sup>	8 (33)	0	134 (22)	2 (< 1)		
Vomiting	8 (33)	0	104 (17)	4 (1)		
Lymphopenia	8 (33)	8 (33)	85 (14)	73 (12)		
Insomnia	7 (29)	0	75 (13)	0		
Dizziness	7 (29)	0	64 (11)	5 (1)		
Diarrhea	6 (25)	1 (4)	160 (27)	8 (1)		
Blood creatinine increased	6 (25)	1 (4)	103 (17)	15 (3)		
Peripheral edema	5 (21)	0	118 (20)	1 (< 1)		
Back pain	5 (21)	1 (4)	115 (19)	19 (3)		
Upper respiratory tract infection	5 (21)	1 (4)	112 (19)	15 (3)		
Decreased appetite	5 (21)	0	89 (15)	2 (< 1)		
Muscle spasms	5 (21)	0	62 (10)	2 (< 1)		

Chest pain

<sup>a</sup> Dyspnea includes dyspnea and dyspnea exertiona Hypertension includes hypertension, hypertensive crisis, and hypertensive emergency. <sup>c</sup> Cough includes cough and productive cough.

Adverse Reactions Occurring at a Frequency of < 20%

 Blood and lymphatic system disorders: febrile neutropenia, leukopenia, neutropenia Cardiac disorders: cardiac arrest, cardiac failure, cardiac failure congestive, myocardial infarction,

5 (21)

0 20 (3) 1 (< 1)

myocardial ischemia

• Ear and labyrinth disorders: tinnitus

Eye disorders: cataract, blurred vision

• Gastrointestinal disorders: abdominal pain, abdominal pain upper, constipation, dyspepsia, gastrointestinal hemorrhage, toothache General disorders and administration site conditions: asthenia, infusion site reaction, multi-organ failure, pain

• Hepatobiliary disorders: hepatic failure

 Infections and infestations: bronchitis, bronchopneumonia, influenza, lung infection, pneumonia nasopharyngitis, respiratory tract infection, rhinitis, sepsis, urinary tract infection

Metabolism and nutrition disorders: hypercalcemia, hyperglycemia, hyperkalemia, hyperuricemia.

nypoalbuminemia, hypocalcemia, hypokalemia, hypomagnesemia, hyponatremia, hypophosphatemia, tumor lvsis syndrome

Musculoskeletal and connective tissue disorders: arthralgia, musculoskeletal pain, musculoskeletal chest pain, myalgia, pain in extremity

• Nervous system disorders: hypoesthesia, intracranial hemorrhage, paresthesia, peripheral motor neuropathy, peripheral neuropathy, peripheral sensory neuropathy

· Psychiatric disorders: anxiety

Renal and urinary disorders: acute renal failure, renal failure, renal impairment

• Respiratory, thoracic and mediastinal disorders: dysphonia, epistaxis, oropharyngeal pain, pulmonary edema, pulmonary hemorrhage

• Skin and subcutaneous tissue disorders: erythema, hyperhidrosis, pruritus, rash • Vascular disorders: embolic and thrombotic events, venous (including deep vein thrombosis and pulmonary

embolism), hemorrhage, hypotension Grade 3 and higher adverse reactions occurring at an incidence of > 1% include febrile neutropenia, cardiac arrest, cardiac failure congestive, pain, sepsis, urinary tract infection, hyperglycemia, hyperkalemia, hyperuricemia, hypoalbuminemia, hypocalcemia, hyponatremia, hypophosphatemia, renal failure, renal failure acute, renal impairment, pulmonary edema, and hypotension. Laboratory Abnormalitie

Table 15 describes Grade 3–4 laboratory abnormalities reported at a rate of > 10% for patients who received Kyprolis monotherapy Table 15: Grade 3–4 Laboratory Abnormalities (> 10%) with Kyprolis Monotherap

Table 15: Grade 3-4 Laboratory Abnormanues (> 10%) with Kyprons Monotherapy		
Laboratory Abnormality	Kyprolis 20/56 mg/m <sup>2</sup> (N = 24)	Kyprolis 20/27 mg/m <sup>2</sup> (N = 598)
Decreased lymphocytes	15 (63)	151 (25)
Decreased platelets	11 (46)	184 (31)
Decreased hemoglobin	7 (29)	132 (22)
Decreased total white blood cell count	3 (13)	71 (12)
Decreased sodium	2 (8)	69 (12)
Decreased absolute neutrophil count	2 (8)	67 (11)

### 6.2 Postmarketing Experience

The following additional adverse reactions were reported in the postmarketing experience with Kyprolis. Because these reactions are reported voluntarily from a population of uncertain size, it is not always possible to reliably estimate their frequency or establish a causal relationship to drug exposure: hemolytic uremic syndrome (HUS gastrointestinal perforation, pericarditis, and cytomegalovirus infection including chorioretinitis, pneumonitis,

enterocolitis, and viremia. 8 USE IN SPECIFIC POPULATIONS

### 8.1 Pregnancy

<u>Risk Summary</u>

Kyprolis can cause fetal harm based on findings from animal studies (see Data) and the drug's mechanism of action *[see Clinical Pharmacology (12.1)].* There are no studies with the use of Kyprolis in pregnant women to inform rug-associated risks of adverse developmental outcomes. Kyprolis caused embryo-fetal lethality in rabbits at doses lower than the clinical dose. Advise pregnant women of the potential risk to the fetus. The estimated background risk of major birth defects and miscarriage for the indicated population is unknown. All pregnancies have a background risk of birth defect, loss, or other adverse outcomes. In the U.S. general population, the estimated background risk of major birth defects and miscarriage in clinically recognized pregnancies is 2%-4% and 15%-20%, respectively.

### Animal Data

Carfilzomib administered intravenously to pregnant rats and rabbits during the period of organogenesis was not teratogenic at doses up to 2 mg/kg/day in rats and 0.8 mg/kg/day in rabbits. In rabbits, there was an increase in pre-implantation loss at  $\geq 0.4$  mg/kg/day and an increase in early resorptions and post-implantation loss and a decrease in fetal weight at the maternally toxic dose of 0.8 mg/kg/day. The doses of 0.4 and 0.8 mg/kg/day in rabbits are approximately 20% and 40%, respectively, of the recommended dose in humans of 27 mg/m<sup>2</sup> based on BSA.

### 8.2 Lactation Risk Summary

There are no data on the presence of Kyprolis in human milk, the effects on the breastfed child, or the effects of the drug on milk production. Because many drugs are excreted in human milk and because the potential for serious adverse reactions in a breastfed child from Kyprolis is unknown, advise nursing women not to breastfeed during

treatment with Kyprolis and for 2 weeks after treatment 8.3 Females and Males of Reproductive Potential

Based on its mechanism of action and findings in animals, Kyprolis can cause fetal harm when administered to a

pregnant woman [see Use in Specific Populations (8.1)]. Pregnancy Testing

Conduct pregnancy testing on females of reproductive potential prior to initiating Kyprolis treatment. Contraception

Females

Advise females of reproductive potential to avoid pregnancy and use effective contraception during treatment with Kyprolis and for at least 6 months following the final dose.

Advise males with female sexual partners of reproductive potential to use effective contraception during treatment with Kyprolis and for at least 3 months following the final dose.

Based on the mechanism of action, Kyprolis may have an effect on either male or female fertility [see Clinical Pharmacology (12.1) and Nonclinical Toxicology (13.1)]. There are no data on the effect of Kyprolis on human fertility.

8.4 Pediatric Use The safety and effectiveness of Kyprolis in pediatric patients have not been established

8.5 Geriatric Use

Of 1691 patients in clinical studies of Kyprolis, 50.4% were 65 and over, while 15.4% were 75 and over. The

ncidence of serious adverse events in patients 65 and over was higher than the incidence in younger patients. No overall differences in effectiveness were observed between older and younger patients. 8.6 Hepatic Impairmen

Reduce the dose of Kyprolis by 25% in patients with mild (total bilirubin 1 to  $1.5 \times$  ULN and any AST or total

bilirubin  $\leq$  ULN and AST > ULN) or moderate (total bilirubin > 1.5 to 3 × ULN and any AST) hepatic impairment Dosing recommendation cannot be made for patients with severe hepatic function [see Dosage and Administration (2.4) and Clinical Pharmacology (12.3)] The incidence of serious adverse events was higher in patients with mild, moderate, and severe hepatic impairment

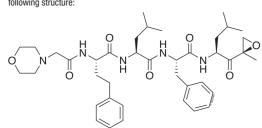
combined (22/35 or 63%) than in patients with normal hepatic function (3/11 or 27%) [see Warnings and Precautions (5.12) and Clinical Pharmacology (12.3)]. 10 OVERDOSAGE

Acute onset of chills, hypotension, renal insufficiency, thrombocytopenia, and lymphopenia has been reported following a dose of 200 mg of Kyprolis administered in error.

There is no known specific antidote for Kyprolis overdosage. In the event of overdose, the patient should be monitored, specifically for the side effects and/or adverse reactions listed in Adverse Reactions (6).

11 DESCRIPTION

Carfilzomib is a modified tetrapeptidyl epoxide, isolated as the crystalline free base. The chemical name for carfilzomib is (2S)-N-((S)-1-((S)-4-methyl-1-((R)-2-methyloxiran-2-yl)-1-oxopentan-2-ylcarbamoyl)-2phenylethyl)-2-((S)-2-(2-morpholinoacetamido)-4-phenylbutanamido)-4-methylpentanamide. Carfilzomib has the



Carfilzomib is a crystalline substance with a molecular weight of 719.9. The molecular formula is  $C_{40}H_{57}N_5O_7$ . Carfilzomib is practically insoluble in water and very slightly soluble in acidic condition Kyprolis is a sterile, white to off-white lyophilized powder and is available as a single-dose 60 mg vial. Each 60 mg vial contains 60 mg of carfilzomib, 3000 mg sulfobutylether beta-cyclodextrin, 57.7 mg anhydrous citric acid, and sodium hydroxide for pH adjustment (target pH 3.5).

### 12 CLINICAL PHARMACOLOGY

12.1 Mechanism of Action

Carfilzomib is a tetrapeptide epoxyketone proteasome inhibitor that irreversibly binds to the N-terminal threonine-containing active sites of the 20S proteasome, the proteolytic core particle within the 26S protea Carfilzomib had antiproliferative and proapoptotic activities in vitro in solid and hematologic tumor cells. In animals carfilzomib inhibited proteasome activity in blood and tissue and delayed tumor growth in models of multiple myeloma, hematologic, and solid tumors.

### 12.2 Pharmacodynamics

Intravenous carfilzomib administration resulted in suppression of proteasome chymotrypsin-like (CT-L) activity when measured in blood 1 hour after the first dose. Doses of carfilzomib  $\ge$  15 mg/m<sup>2</sup> with or without lenalidomide and dexamethasone induced a  $\ge$  80% inhibition of the CT-L activity of the proteasome. In addition, carfilzomib 20 mg/m<sup>2</sup> enously as a single agent, resulted in a mean inhibition of the low molecular mass polypeptide 2 (LMP2 and multicatalytic endopeptidase complex-like 1 (MECL1) subunits of the proteasome ranging from 26% to 32% and 41% to 49%, respectively. Proteasome inhibition was maintained for  $\ge$  48 hours following the first dose of carfilzomib for each week of dosing.

### 12.3 Pharmacokinetic

Carfilzomib at doses between 20 mg/m<sup>2</sup> and 70 mg/m<sup>2</sup> administered as a 30-minute infusion resulted in se-dependent increases in maximum plasma concentrations (C<sub>max</sub>) and area under the curve over time to infinity (AUC<sub>inf</sub>) in patients with multiple myeloma. A dose-dependent increase in C<sub>max</sub> and AUC<sub>inf</sub> was also observed between carfilzomib 20 mg/m<sup>2</sup> and 56 mg/m<sup>2</sup> as a 2- to 10-minute infusion in patients with relapsed or refractory multiple myeloma. A 30-minute infusion resulted in a similar AUC<sub>inf</sub>, but 2- to 3-fold lower C<sub>max</sub> than that observed with a 2- to 10-minute infusion at the same dose. There was no evidence of carfilzomib accumulation fo administration of carfilzomib 70 mg/m<sup>2</sup> as a 30-minute once weekly infusion or 15 and 20 mg/m<sup>2</sup> as a 2- to 0-minute twice weekly infusion.

Table 16 lists the estimated mean average daily area under the curve in the first cycle (AUC<sub>C1.avg</sub>), average daily area under the curve at steady-state (AUC<sub>ss</sub>) and C<sub>max</sub> at the highest dose in the first cycle (C<sub>max,C1</sub>) for the different dosing regimens.

Table 16: Carfilzomib Exposure Parameters for Different Dosing Regimens			
Estimated Parameters (%CV)	20/27 mg/m² twice weekly with 2- to 10-minute infusion	20/56 mg/m <sup>2</sup> twice weekly with 30-minute infusion	20/70 mg/m <sup>2</sup> once weekly with 30-minute infusion
AUC <sub>C1,avg</sub> (ng•hr/mL)	95 (40)	170 (35)	114 (36)

	To minute infusion	50 minute infusion	50-minute infusion
AUC <sub>C1,avg</sub> (ng•hr/mL)	95 (40)	170 (35)	114 (36)
AUC <sub>ss</sub> (ng•hr/mL)	111 (34)	228 (28)	150 (35)
C <sub>max,C1</sub> (ng/mL)	1282 (17)	1166 (29)	1595 (36)
V - coefficient of variatio	n		

Distribution

The mean steady-state volume of distribution of a 20 mg/m<sup>2</sup> dose of carfilzomib was 28 L. Carfilzomib is 97% bound to human plasma proteins over the concentration range of 0.4 to 4 micromolar *in vitro*.

Cartilizonib has a half-life of < 1 hour on Day 1 of Cycle 1 following intravenous doses  $> 15 \text{ mg/m}^2$ . The half-life was similar when administered either as a 30-minute infusion or a 2- to 10-minute infusion. The systemic clearance ranged from 151 to 263 L/hour.

Carfilzomib is rapidly metabolized by peptidase cleavage and epoxide hydrolysis were the principal pathways of

olism. Cytochrome P450 (CYP)-mediated mechanisms contribute a minor role in overall carfilzomib metabolisr Excretion

Approximately 25% of the administered dose of carfilzomib was excreted in urine as metabolites in 24 hours. Urinary and fecal excretion of the parent compound was negligible (0.3% of total dose).

Specific Populations Age (35-89 years), sex, race or ethnicity (80% White, 11% Black, 6% Asians, 3% Hispanics), and mild to severe renal 9 The P-value was derived using Cochran Mantel Haenszel test. impairment (creatinine clearance 15-89 mL/min) did not have clinically meaningful effects on the pharmacokinetics of carfilzomib.

Patients with Hepatic Impairment Compared to patients with normal hepatic function, patients with mild (total bilirubin 1 to 1.5 × ULN and any AST or total bilirubin  $\leq$  ULN and AST > ULN) and moderate (total bilirubin > 1.5 to 3 × ULN and any AST) hepatic impairment had approximately 50% higher carfilzomib AUC. The pharmacokinetics of carfilzomib has not been evaluated in patients with severe hepatic impairment (total bilirubin  $> 3 \times ULN$  and any AST).

Patients with Renal Impairment Relative to patients with normal renal function, ESRD patients on hemodialysis showed 33% higher carfilzomib AUC. Since hemodialysis clearance of Kyprolis concentrations has not been studied, the drug should be administered after the hemodialysis procedure.

Drug Interaction Studies

Clinical Studies Effect of Carfilzomib on Sensitive CYP3A Substrate

Midazolam (a sensitive CYP3A substrate) pharmacokinetics was not affected by concomitant administration

In Vitro Studies

Effect of Carfilzomib on Cvtochrome P450 (CYP) Enzymes Carfilzomib showed direct and time-dependent inhibition of CYP3A but did not induce CYP1A2 and CYP3A4 in vitro.

Effect of Transporters on Carfilzomib

Carfilzomib is a P-glycoprotein (P-gp) substrate in vitro.

Effect of Carfilzomib on Transporters

Carfilzomib inhibits P-gp in vitro. However, given that Kyprolis is administered intravenously and is extensively metabolized, the pharmacokinetics of Kyprolis is unlikely to be affected by P-gp inhibitors or inducers. 13 NONCLINICAL TOXICOLOGY

Carfilzomib was clastogenic in the *in vitro* chromosomal aberration test in peripheral blood lymphocytes. Carfilzomib was not mutagenic in the in vitro bacterial reverse mutation (Ames) test and was not clastogenic in the in vivo mouse bone marrow micronucleus assay

Fertility studies with carfilzomib have not been conducted. No effects on reproductive tissues were noted during 28-day repeat-dose rat and monkey toxicity studies or in 6-month rat and 9-month monkey chronic toxicity studies. 13.2 Animal Toxicology and/or Pharmacology

Cardiovascular Toxicity: Monkeys administered a single bolus intravenous dose of carfilzomib at 3 mg/kg oximately 1.3 times recommended dose in humans of 27 mg/m<sup>2</sup> based on BSA) experienced hypotension,

increased heart rate, and increased serum levels of troponin-T Chronic Administration: Repeated bolus intravenous administration of carfilzomib at  $\geq 2 \text{ mg/kg/dose}$  in rats and g/kg/dose in monkeys using dosing schedules similar to those used clinically resulted in mortalities that were due to toxicities occurring in the cardiovascular (cardiac failure, cardiac fibrosis, pericardial fluid accumulation, nage/degeneration), gastrointestinal (necrosis/hemorrhage), renal (glor necrosis, dysfunction), and pulmonary (hemorrhage/inflammation) systems. The dose of 2 mg/kg/dose in rats is approximately half the recommended dose in humans of 27 mg/m<sup>2</sup> based on BSA. The dose of 2 mg/kg/dose in monkeys is approximately equivalent to the recommended dose in humans based on BSA.

14 CLINICAL STUDIES 14.1 In Combination with Lenalidomide and Dexamethasone for the Treatment of Patients with Relapsed or **Refractory Multiple Myelom** 

ASPIRE ASPIRE was a randomized, open-label, multicenter superiority trial which evaluated the combination of Kyprolis with lenalidomide and dexamethasone (KRd) versus lenalidomide and dexamethasone alone (Rd) in patients with relapsed ENDEAVOR or refractory multiple myeloma who had received 1 to 3 lines of therapy (A line of therapy is a planned course of treatment [including sequential induction, transplantation, consolidation, and/or maintenance] without an interruption for lack of efficacy, such as for relapse or progressive disease). Patients who had the following were excluded from the trial: refractory to bortezomib in the most recent regimen, refractory to lenalidomide and dexamethasone in the bost recent regimen, not responding to any prior regimen, creatinine clearance < 50 mL/min, ALT/AST  $> 3.5 \times$  ULN and bilirubin  $> 2 \times ULN$ , New York Heart Association Class III to IV congestive heart failure, or myocardial infarction within the last 4 months. In the KRd arm, Kyprolis was evaluated at a starting dose of 20 mg/m<sup>2</sup>, which was eased to 27 mg/m<sup>2</sup> on Cycle 1, Day 8 onward. Kyprolis was administered as a 10-minute infusion on Days 1. 2, 8, 9, 15, and 16 of each 28-day cycle for Cycle 1 through 12. Kyprolis was dosed on Days 1, 2, 15, and 16 of each 28-day cycle from Cycle 13 through 18. Dexamethasone 40 mg was administered orally or intravenously on Days 1, 8, 15 and 22 of each cycle. Lenalidomide was given 25 mg orally on Days 1 to 21 of each 28-day cycle. The Rd treatment arm had the same regimen for lenalidomide and dexamethasone as the KRd treatment arm. Kyprolis was administered for a maximum of 18 cycles unless discontinued early for disease progression or unacceptable toxicity. Lenalidomide and dexamethasone administration could continue until progression or unacceptable toxicity. current use of thromboprophylaxis and a proton pump inhibitor were required for both arms, and antiviral prophylaxis was required for the KRd arm.

The 792 patients in ASPIRE were randomized 1:1 to the KRd or Rd arm. The demographics and baseline characteristics were well-balanced between the two arms (see Table 17). Only 53% of the patients had testing for enetic mutations; a high-risk genetic mutation was identified for 12% of patients in the KRd arm and in 13% in the Rd arm.

## Table 17: Demographics and Baseline Characteristics in ASPIRE (Combination Therapy

for Relapsed or Refractory Multiple Myeloma)			
Characteristics	KRd Combination Therapy		
	KRd Arm (N = 396)	Rd Arm (N = 396)	
Age, Median, Years (min, max)	64 (38, 87)	65 (31, 91)	
Age $\geq$ 75 Years, n (%)	43 (11)	53 (13)	
Males, n (%)	215 (54)	232 (59)	
Race, n (%)			
White	377 (95)	377 (95)	
Black	12 (3)	11 (3)	
Other or Not Reported	7 (2)	8 (2)	

	KRd Combination Therapy	
Characteristics	KRd Arm (N = 396)	Rd Ar (N = 3
Number of Prior Regimens, n (%)		•
1	184 (46)	157 (4
2	120 (30)	139 (3
3ª	92 (23)	100 (2
Prior Transplantation, n (%)	217 (55)	229 (5
ECOG Performance Status, n (%)		
0	165 (42)	175 (4
1	191 (48)	186 (4
2	40 (10)	35 (9
ISS Stage at Study Baseline, n (%)		
1	167 (42)	154 (3
II	148 (37)	153 (3
	73 (18)	82 (2
Unknown	8 (2)	7 (2)
CrCL, mL/min, Median (min, max)	79 (39, 212)	79 (30, 2
30 to < 50, n (%)	19 (5)	32 (8
50 to < 80, n (%)	185 (47)	170 (4
Refractory to Last Therapy, n (%)	110 (28)	119 (3
Refractory at Any Time to, n (%):		
Bortezomib	60 (15)	58 (1
Lenalidomide	29 (7)	28 (7
Bortezomib + immunomodulatory agent	24 (6)	27 (7

ECOG = Eastern Cooperative Oncology Group: CrCL = creatinine clearance; IgG = immunoglobulin ISS = International Staging System; KRd = Kyprolis, lenalidomide, and dexamethasone; Rd = lenalidomide and dexamethasone

<sup>a</sup> Including 2 patients with 4 prior regimens.

Median<sup>c</sup>, Months (95% Cl)

Median<sup>c</sup>, Months (95% Cl)

HR (95% CI)

verall Survival

HR (95% CI)

erall Response<sup>b</sup>

N with response

ORR (%) (95% CI)

P-value (2-sided

Response Category, n (%

<sup>a</sup> Eligible patients had 1-3 prior lines of therapy.

Based on Kaplan-Meier estimates

(range 1 to 16 months) in the Rd arm.

Number of Subjects at Risk:

332

279

OS = overall survival: Rd = lenalidomide and dexamethasone arm

Treatment continued until disease progression or unacceptable toxicity.

Characteristic

The demographics and baseline characteristics are summarized in Table 19.

KBd 396

Multiple Myeloma

Age. Years

Median (min, max

< 65, n (%)

65 – 74. n (%)

≥ 75, n (%)

Sex, n (%)

Male

Female

Based on stratified Cox's model.

act confidence interval

As determined by an Independent Review Committee

<sup>e</sup> The P-value was derived using stratified log-rank test.

P-value (2-sided)

P-value (2-sided)

Patients in the KRd arm demonstrated improved PFS compared with those in the Rd arm (HR = 0.69, with 2-sided P-value = 0.0001) as determined using standard International Myeloma Working Group (IMWG)/European Blood and Marrow Transplantation (EBMT) response criteria by an Independent Review Committee (IRC). The median PFS was 26.3 months in the KRd arm versus 17.6 months in the Rd arm (see Table 18 and Figure 1). A pre-planned overall survival (OS) analysis was performed after 246 deaths in the KRd arm and 267 deaths in

the Rd arm. The median follow-up was approximately 67 months. A statistically significant advantage in OS was rved in patients in the KRd arm compared to patients in the Rd arm (see Table 18 and Figure 2).

# Table 18: Efficacy Outcomes in ASPIRE (Combination Therapy for Relapsed or Refractory Multiple Myeloma)<sup>a</sup>

Combination Therapy

0.69 (0.57, 0.83)

0.000

0.79 (0.67, 0.95)

(N = 396)

26.3 (23.3, 30.5)

48.3 (42.4, 52.8)

87 (83, 90)

56 (14)

151 (38)

68 (17

= confidence interval; CR = complete response; HR = hazard ratio; KRd = Kyprolis, lenalidomide, and

The median duration of response (DOR) was 28.6 months (95% CI: 24.9, 31.3) for the 345 patients achieving

a response in the KRd arm and 21.2 months (95% CI: 16.7, 25.8) for the 264 patients achieving a response in

the Rd arm. The median time to response was 1 month (range 1 to 14 months) in the KRd arm and 1 month

Figure 1: Kaplan-Meier Curve of Progression-Free Survival in ASPIRI

Aedian PFS, mo

24

179 112

Months from Randomization

------ KRd ----- Rd

Figure 2: Kaplan-Meier Curve of Overall Survival in ASPIRE

KRd

12 of each cycle. Concurrent use of thromboprophylaxis was optional, and prophylaxis with an antiviral agent and

for Relapsed or Refractory Multiple Myeloma)

(N = 464)

65 (35, 89)

223 (48)

164 (35)

77 (17)

224 (48)

240 (52)

proton pump inhibitor was required. Of the 465 patients in the Vd arm, 381 received bortezomib subcutaneously.

222

Rd 396 287 206 151 117 72 18 1

mo = months: PFS = progression-free survival: Rd = lenalidomide and dexamethasone arm

30

36

42

HR (KRd/Rd) (95% CI)

(N = 396) 17.6 (15.0, 20.6)

40.4 (33.6, 44.4)

67 (62, 71) 17 (4) 20 (5) 123 (31) 104 (26)

dexamethasone; ORR = overall response rate; PFS = progression-free survival; PR = partial response; Rd = lenalidomide and dexamethasone; sCR = stringent CR; VGPR = very good partial response

KRd (N=396) Rd (N=396) ogression/Death, n (%) 207 (52.3%) 224 (56.6%) 0.69 (0.57, 0.83)

Cl = confidence interval; EBMT = European Blood and Marrow Transplantation; HR = hazard ratio; IMWG = International Myeloma Working Group; KRd = Kyprolis, lenalidomide, and dexamethasone Note: The response and PD outcomes were determined using standard objective IMWG/EBMT response criteria.

0.79 (0.67, 0.95)

30 36 42 48 54 60 66 72 78 KRd 396 369 343 316 282 259 232 211 190 166 149 88 22 0 Rd 396 356 313 281 243 220 199 176 149 133 113 69 20 3 CI = confidence interval; HR = hazard ratio; KRd = Kyprolis, lenalidomide, and dexamethasone; mo = months;

14.2 In Combination with Dexamethasone for the Treatment of Patients with Relapsed or Refractory ENDEAVOR was a randomized, open-label, multicenter superiority trial of Kyprolis plus dexamethasone (Kd) versus portezomib plus dexamethasone (Vd) in patients with relapsed or refractory multiple myeloma who had received 1 to 3 lines of therapy. A total of 929 patients were enrolled and randomized (464 in the Kd arm; 465 in the Vd arm). Randomization was stratified by prior proteasome inhibitor therapy (yes *versus* no), prior lines of therapy (1 *versus* 

2 or 3), current International Staging System stage (1 *versus* 2 or 3), and planned route of bortezomib administration. Patients were excluded if they had less than PR to all prior regimens; creatinine clearance < 15 mL/min; hepatic transaminases  $\ge$  3 × ULN; or left-ventricular ejection fraction < 40% or other significant cardiac conditions. This trial evaluated Kyprolis at a starting dose of 20 mg/m<sup>2</sup>, which was increased to 56 mg/m<sup>2</sup> on Cycle 1, Day 8 onward. Kyprolis was administered twice weekly as a 30-minute infusion on Days 1, 2, 8, 9, 15, and 16 of each 28-day cycle. Dexamethasone 20 mg was administered orally or intravenously on Days 1, 2, 8, 9, 15, 16, 22, and 23 of each cycle. In the Vd arm, bortezomib was dosed at 1.3 mg/m<sup>2</sup> intravenously or subclaneously on Days 1, 4, 8, and 11 of a 21-day cycle, and dexamethasone 20 mg was administered orally or intravenously on Days 1, 2, 4, 5, 8, 9, 11, and

 
 Table 19: Demographics and Baseline Characteristics in ENDEAVOR (Combination Therapy
 (N = 465) A.R.R.O.W.

unacceptable toxicity

65 (30, 88 210 (45) 189 (41) 66 (14) 236 (51)

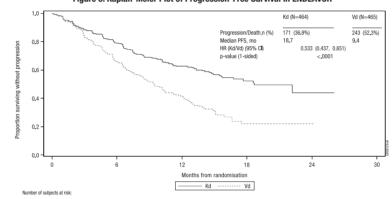
229 (49)

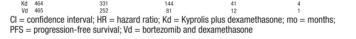
Characteristics	Kd Arm (N = 464)	Vd Arm (N = 465)
Race, n (%)		-
White	353 (76)	361 (78)
Black	7 (2)	9 (2)
Asian	56 (12)	57 (12)
Other or Not Reported	48 (10)	38 (8)
ECOG Performance Status, n (%)		
0	221 (48)	232 (50)
1	210 (45)	203 (44)
2	33 (7)	30 (6)
Creatinine Clearance (mL/min)		
Median (min, max)	73 (14, 185)	72 (12, 208)
< 30, n (%)	28 (6)	28 (6)
30 - < 50, n (%)	57 (12)	71 (15)
50 - < 80, n (%)	186 (40)	177 (38)
≥ 80, n (%)	193 (42)	189 (41)
FISH, n (%)		
High-risk	97 (21)	113 (24)
Standard-risk	284 (61)	291 (63)
Unknown-risk	83 (18)	61 (13)
SS Stage at Study Baseline, n (%)		
ISS I	219 (47)	212 (46)
ISS II	138 (30)	153 (33)
ISS III	107 (23)	100 (22)
Number of Prior Regimens, n (%)	•	
1	232 (50)	231 (50)
2	158 (34)	144 (31)
3	74 (16)	88 (19)
4	0 (0)	2 (0.4)
Prior Therapies, n (%)	464 (100)	465 (100)
Bortezomib	250 (54)	252 (54)
Transplant for Multiple Myeloma	266 (57)	272 (59)
Thalidomide	212 (46)	249 (54)

178 (38) Lenalidomide 177 (38) Bortezomib + immunomodulatory age 159 (34) 168 (36) Refractory to last prior therapy n (%)<sup>a</sup> 184 (40) 189 (41) ECOG = Eastern Cooperative Oncology Group; FISH = Fluorescence in situ hybridization; ISS = International Staging vstem: Kd = Kvprolis plus dexamethasone: Vd = bortezomib and dexamethasone

Refractory = disease not achieving a minimal response or better, progressing during therapy, or progressing within 60 days after completion of therapy.

The efficacy of Kyprolis was evaluated by PFS as determined by an IRC using IMWG response criteria. The trial showed a median PFS of 18.7 months in the Kd arm versus 9.4 months in the Vd arm (see Table 20 and Figure 3) Figure 3: Kaplan-Meier Plot of Progression-Free Survival in ENDEAVOR





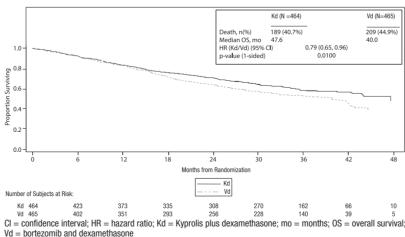
Other endpoints included OS and overall response rate (ORR).

A pre-planned OS analysis was performed after 189 deaths in the Kd arm and 209 deaths in the Vd arm. The median follow-up was approximately 37 months. A significantly longer OS was observed in patients in the Kd arm compared to patients in the Vd arm (HR = 0.79; 95% Cl: 0.65, 0.96; P-value = 0.01) (see Table 20 and Figure 4). ORR was 77% for patients in the Kd arm and 63% for patients in the Vd arm (see Table 20).

Table 20: Summary of Key Results in ENDEAVOR (Intent-to-Treat Population)

Table 20. Summary of Rey results in ENDERVon (intent-to-freat reputation)			
	Kd Arm (N = 464)	Vd Arm (N = 465)	
PFS <sup>b</sup>	·		
Number of events (%)	171 (37)	243 (52)	
Median <sup>c</sup> , Months (95% Cl)	18.7 (15.6, NE)	9.4 (8.4, 10.4)	
Hazard Ratio (Kd/Vd) (95% Cl) <sup>d</sup>	0.53 (0.44, 0	).65)	
P-value (1-sided) <sup>e</sup>	< 0.0001		
Overall Survival			
Number of deaths (%)	189 (41)	209 (45)	
Median <sup>c</sup> , Months (95% Cl)	47.6 (42.5, NE)	40.0 (32.6, 42.3)	
Hazard Ratio (Kd/Vd) (95% Cl) <sup>d</sup>	0.79 (0.65, 0	).96)	
P-value (1-sided) <sup>e</sup>	0.01		
Overall Response <sup>b</sup>			
N with Response	357	291	
ORR (%) (95% CI) <sup>f</sup>	77 (73, 81)	63 (58, 67)	
P-value (1-sided) <sup>g</sup>	< 0.0001		
Response Category, n (%)			
sCR	8 (2)	9 (2)	
CR	50 (11)	20 (4)	
VGPR	194 (42)	104 (22)	
PR <sup>h</sup>	105 (23)	158 (34)	
I = confidence interval; CR = complete response; H RR = overall response rate; PFS = progression-fre d = bortezomib and dexamethasone; VGPR = very Eligible patients had 1-3 prior lines of therapy. PFS and ORR were determined by an Independent Based on Kaplan-Meier estimates. Based on a stratified Cox's model. P-value was derived using a stratified log-rank test Exact confidence interval. The P-value was derived using Cochran Mantel Hai Includes one patient in each arm with a confirmed	e survival; PR = partial response; sCF good partial response Review Committee. t. enszel test.	R = stringent CR;	

Figure 4: Kaplan-Meier Plot of Overall Survival in ENDEAVOI



The median DOR in subjects achieving PR or better was 21.3 months (95% Cl: 21.3. not estimable) in the Kd arm and 10.4 months (95% CI: 9.3, 13.8) in the Vd arm. The median time to response was 1 month (range < 1 to 8 months) in both arms.

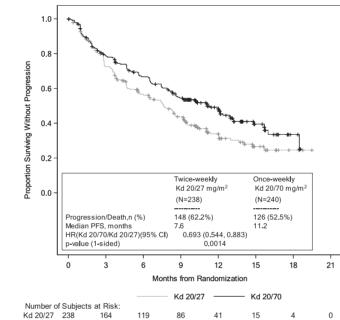
A.R.R.O.W. was a randomized, open-label, multicenter superiority trial of Kyprolis plus dexamethasone (Kd) once weekly (20/70 mg/m²) versus Kd twice weekly (20/27 mg/m²) in patients with relapsed and refractory multiple myeloma who had received 2 to 3 prior lines of therapy. Patients were excluded if they had less than PR to at least one prior line; creatinine clearance < 30 mL/min; hepatic transaminases  $\ge$  3 × ULN; or left-ventricular ejection fraction < 40% or other significant cardiac conditions. A total of 478 patients were enrolled and randomized (240 in 20/70 mg/m<sup>2</sup> arm; 238 in 20/27 mg/m<sup>2</sup> arm). Randomization was stratified by current International Staging System stage (stage 1 versus stages 2 or 3), refractory to bortezomib treatment (yes versus no), and age (< 65 versus  $\geq$  65 years). Arm 1 of this trial evaluated Kyprolis at a starting dose of 20 mg/m<sup>2</sup>, which was increased to 70 mg/m<sup>2</sup> on Cycle 1. Day 8 onward. Arm 1 Kyprolis was administered once weekly as a 30-minute infusion on Days 1, 8 and 15, of each 28-day cycle. Arm 2 of this trial evaluated Kyprolis at a starting dose of 20 mg/m<sup>2</sup>, which was increased to 27 mg/m<sup>2</sup> on Cycle 1, Day 8 onward. Arm 2 Kyprolis was administered twice week as a 10-minute infusion on Days 1, 2, 8, 9, 15, and 16 of each 28-day cycle. In both regimens, dexametha 40 mg was administered orally or intravenously on Days 1, 8, 15 for all cycles and on Day 22 for cycles 1 to 9 only. Concurrent use of thromboprophylaxis was optional, prophylaxis with an antiviral agent was recommende and prophylaxis with a proton pump inhibitor was required. Treatment continued until disease progression or

Table 21: Demographics and Baseline Characteristics in A.R.R.O.W. (Combination Therapy for Relapsed and Refractory Multiple Myeloma)		
Characteristics	Once weekly Kd 20/70 mg/m <sup>2</sup> Arm (N = 240)	Twice weekly Kd 20/27 mg/m <sup>2</sup> Arm (N = 238)
Age, Years		
Median (min, max)	66 (39, 85)	66 (35, 83)
< 65, n (%)	104 (43)	104 (44)
65 – 74, n (%)	90 (38)	102 (43)
≥ 75, n (%)	46 (19)	32 (13)
Sex, n (%)		
Female	108 (45)	110 (46)
Male	132 (55)	128 (54)
Race, n (%)	1	
White	200 (83)	202 (85)
Black	3 (1)	2 (1)
Asian	30 (13)	15 (6)
Other or Not Reported	7 (3)	19 (8)
ECOG Performance Status, n (%)	•	
0	118 (49)	118 (50)
1	121 (50)	120 (50)
2	1 (0.4)	0 (0)
Creatinine Clearance (mL/min)	· · ·	
Median (min, max)	70.80 (28, 212)	73.20 (29, 181)
< 30, n (%)	2 (1)	1 (0.4)
30 – < 50, n (%)	48 (20)	34 (14)
50 - < 80, n (%)	91 (38)	111 (47)
≥ 80, n (%)	99 (41)	91 (38)
FISH, n (%)	·	
High-risk	34 (14)	47 (20)
Standard-risk	47 (20)	53 (22)
Unknown-risk	159 (66)	138 (58)
ISS Stage at Study Baseline, n (%)	·	
ISS I	94 (39)	99 (42)
ISS II	80 (33)	81 (34)
ISS III	63 (26)	54 (23)
Number of Prior Regimens, n (%)		
2	116 (48)	125 (53)
3	124 (52)	112 (47)
> 3	0 (0)	1 (0.4)
Prior Therapies, n (%)		
Bortezomib	236 (98)	237 (100)
Transplantation	146 (61)	157 (66)
Thelidemide	110 (50)	110 (50)

119 (50) 119 (50) Thalidomide 207 (86) 194 (82) ECOG = Eastern Cooperative Oncology Group: FISH = Fluorescence in situ hybridization: ISS = International Staging System; Kd = Kyprolis plus dexamethasor

The efficacy of Kyprolis was evaluated by PFS using IMWG response criteria. The trial showed a median PFS of 11.2 months in the once weekly Kd 20/70 mg/m<sup>2</sup> arm versus 7.6 months in the twice weekly Kd 20/27 mg/m<sup>2</sup> arm (see Table 22 and Figure 5).

Figure 5: Kaplan-Meier Plot of Progression-Free Survival in A.R.R.O.W.



Kd 20/70 240 178 145 114 69 24 5 CI = confidence interval; HR = hazard ratio; Kd = Kyprolis plus dexamethasone; PFS = progression-free survival

Other endpoints included ORR. ORR was 62.9% for patients in the Kd 20/70 mg/m<sup>2</sup> once weekly arm and 40.8% for patients in the Kd 20/27 mg/m<sup>2</sup> twice weekly arm (see Table 22). Table 22: Summary of Key Results in A.R.R.O.W.

	Once weekly Kd 20/70 mg/m² Arm (N = 240)	Twice weekly Kd 20/27 mg/m <sup>2</sup> Arm (N = 238)
PFS		
Number of events, n (%)	126 (52.5)	148 (62.2)
Median, Months (95% Cl)	11.2 (8.6, 13.0)	7.6 (5.8, 9.2)
Hazard Ratio (Once weekly Kd 20/70 mg/m <sup>2</sup> /Twice weekly Kd 20/27 mg/m <sup>2</sup> ) (95% Cl)	0.69 (0.54	ł, 0.88)
P-value (1-sided)	0.0014	
Overall Response <sup>a</sup>		
N with Response	151	97
ORR (%) (95% CI)	62.9 (56.5, 69.0)	40.8 (34.5, 47.3)
P-value (1-sided)	< 0.0001	
Response Category, n (%)		
sCR	4 (1.7)	0 (0.0)
CR	13 (5.4)	4 (1.7)
VGPR	65 (27.1)	28 (11.8)
PR	69 (28.8)	65 (27.3)

PFS = progression-free survival; PR = partial response; sCR = stringent complete response; VGPR = very good <sup>a</sup> Overall response is defined as achieving a best overall response of PR, VGPR, CR or sCR.

The median DOR in subjects achieving PR or better was 15 months (95% CI: 12.2, not estimable) in the Kd 20/70 mg/m<sup>2</sup> arm and 13.8 months (95% Cl: 9.5, not estimable) in the Kd 20/27 mg/m<sup>2</sup> arm. The median time to response was 1.1 months in the Kd 20/70 mg/m<sup>2</sup> arm and 1.9 months in the Kd 20/27 mg/m<sup>2</sup> arm. Kyprolis is not approved for twice weekly 20/27 mg/m<sup>2</sup> administration in combination with dexamethasone alone. 14.3 Monotherapy for the Treatment of Patients with Relapsed or Refractory Multiple Myeloma

Study PX-171-007

Study PX-171-007 was a multicenter, open-label, dose escalation, single-arm trial that evaluated the safety of carfilzomib monotherapy as a 30-minute infusion in patients with relapsed or refractory multiple myeloma er 2 or more lines of therapy. Patients were excluded if they had a creatinine clearance < 20 mL/min ALT  $\ge$  3 × upper limit of normal (ULN). bilirubin  $\ge$  1.5 × ULN: New York Heart Association Class III or IV congestive heart failure; or other significant cardiac conditions. A total of 24 subjects with multiple myeloma were enrolled at the maximum tolerated dose level of 20/56 mg/m<sup>2</sup>. Carfilzomib was administered twice weekly for 3 consecutive weeks (Days 1, 2, 8, 9, 15, and 16) of a 28-day cycle. In Cycle 13 onward, the Day 8 and 9 carfilzomib doses could be omitted. Patients received carfilzomib at a starting dose of 20 mg/m<sup>2</sup> on Days 1 and 2 of Cycle 1, which was increased to 56 mg/m<sup>2</sup> for all subsequent doses. Dexamethasone 8 mg orally or intravenously was required prior to each carfilzomib dose in Cycle 1 and was optional in subsequent cycles. Treatment was continued until disease ssion or unacceptable toxicity

Efficacy was evaluated by ORR and DOR. ORR by investigator assessment was 50% (95% Cl: 29, 71) per IMWG criteria (see Table 23). The median DOR in subjects who achieved a PR or better was 8.0 months (Range: 1.4, 32.5). Table 23: Response Categories in Study PX-171-007 (20/56 mg/m<sup>2</sup> Monotherany Regimen)

Characteristics	Study Patients <sup>a</sup> n (%)	
Number of Patients (%)	24 (100)	
Overall Response <sup>b</sup>	12 (50)	
95% Cl°	(29, 71)	
Response Category		
sCR	1 (4)	
CR	0 (0)	
VGPR	4 (17)	

7 (29) confidence interval; CR = complete response; PR = partial response; sCR = stringent complete response; VGPR = very good partial respons <sup>a</sup> Eligible patients had 2 or more prior lines of therapy.

Per investigator assessment <sup>c</sup> Exact confidence interval.

Study PX-171-003 A1 Study PX-171-003 A1 was a single-arm, multicenter clinical trial of Kyprolis monotherapy by up to 10-minute nfusion. Eligible patients were those with relapsed and refractory multiple myeloma who had received at leas two prior therapies (including bortezomib and thalidomide and/or lenalidomide) and had  $\leq 25\%$  response to the nost recent therapy or had disease progression during or within 60 days of the most recent therapy. Patients were excluded from the trial if they were refractory to all prior therapies or had a total bilirubin  $\geq 2 \times ULN$ ; creatinine learance < 30 mL/min; New York Heart Association Class III to IV congestive heart failure; symptomatic cardiac ischemia: mvocardial infarction within the last 6 months; peripheral neuropathy Grade 3 or 4, or peripheral neuropathy Grade 2 with pain; active infections requiring treatment; or pleural effusion Kyprolis was administered intravenously up to 10 minutes on two consecutive days each week for three weeks, followed by a 12-day rest period (28-day treatment cycle), until disease progression, unacceptable toxicity, or for a maximum of 12 cycles. Patients received 20 mg/m<sup>2</sup> at each dose in Cycle 1, and 27 mg/m<sup>2</sup> in subsequent cycles.

Dexamethasone 4 mg orally or intravenously was administered prior to Kyprolis doses in the first and second cycles. A total of 266 patients were enrolled. Baseline patient and disease characteristics are summarized in Table 24.

 Table 24: Demographics and Baseline Characteristics in Study PX-171-003 A1 (20/27 mg/m² Monotherapy Regimen for Relapsed and Refractory Multiple Myeloma)

Characteristics	Number of Patients (%)
Patient Characteristics	
Enrolled patients	266 (100)
Median age, years (range)	63 (37, 87)
Age group, $< 65/\ge 65$ (years)	146 (55)/120 (45)
Gender (male/female)	155 (58)/111 (42)
Race (White/Black/Asian/Other)	190 (71)/53 (20)/6 (2)/17 (6)
Disease Characteristics	
Number of Prior Regimens (median)	5 <sup>a</sup>
Prior Transplantation	198 (74)
Refractory Status to Most Recent Therapy <sup>b</sup>	
Refractory: Progression during most recent therapy	198 (74)
Refractory: Progression within 60 days after completion of	
most recent therapy	38 (14)
Refractory: $\leq 25\%$ response to treatment	16 (6)
Relapsed: Progression after 60 days post treatment	14 (5)
Years since diagnosis, median (range)	5.4 (0.5, 22.3)
Plasma cell involvement (< 50%/≥ 50%/unknown)	143 (54)/106 (40)/17 (6)
ISS Stage at Study Baseline	
	76 (29)
I	102 (38)
	81 (31)
Unknown	7 (3)
Cytogenetics or FISH analyses	
Normal/Favorable	159 (60)
Poor Prognosis	75 (28)
Unknown	32 (12)
0 11 1 01 00 1 / 1	0 (0)

Creatinine Clearance < 30 mL/min Fluorescence in situ hybridization; ISS = International Staging System

Is a product, which affects your health, and its consumption contrary to instructions is dangerous for you. <sup>a</sup> Range: 1, 20. Categories for refractory status are derived by programmatic assessment using available laboratory data. ollow strictly the doctor's prescription, the method of use and the instructions of the pharmacist who sold Efficacy was evaluated by ORR as determined by IRC assessment using IMWG criteria. The median number of cycles started was four. The ORR (PR or better) was 23% (95% CI: 18, 28) (see Table 25). The median DOR was 7.8 months The doctor and the pharmacist are the experts in medicines, their benefits and risks. (95% CI: 5.6, 9.2). Do not by yourself interrupt the period of treatment prescribed

Table 25: Response Categories in Study PX-171-003 A1 (20/27 mg/m² Monotherapy Regimen)		
Characteristics	Study Patients <sup>a</sup> n (%)	
Number of Patients (%)	266 (100)	
Overall Response <sup>b</sup>	61 (23)	
95% CI <sup>c</sup>	(18, 28)	
Response Category		
CR	1 (< 1)	
VGPR	13 (5)	
PR	47 (18)	
01 (11 1 1 0 D 1 1		

CI = confidence interval: CR = complete response: PR = partial response: VGPR = very good partial response <sup>a</sup> Eligible patients had 2 or more prior lines of therapy and were refractory to the last regime <sup>b</sup> As assessed by the Independent Review Committee Exact confidence interval

Study PX-171-004 Part 2

Study PX-171-004 Part 2 was a single-arm, multicenter clinical trial of Kyprolis monotherapy by up to 10-minute infusion. Eligible patients were those with relapsed or refractory multiple myeloma who were bortezomib-naïve, had received one to three prior lines of therapy and had  $\leq 25\%$  response or progression during therapy or within 60 days after completion of therapy. Patients were excluded from the trial if they were refractory to standard first-line therapy or had a total bilirubin  $\ge 2 \times$  ULN; creatinine clearance < 30 mL/min; New York Heart Association Class III to IV congestive heart failure; symptomatic cardiac ischemia; myocardial infarction within the last 6 months; active infections requiring treatment; or pleural effusion.

Kyprolis was administered intravenously up to 10 minutes on two consecutive days each week for three weeks, followed by a 12-day rest period (28-day treatment cycle), until disease progression, unacceptable toxicity, or for a maximum of 12 cycles. Patients received 20 mg/m<sup>2</sup> at each dose in Cycle 1, and 27 mg/m<sup>2</sup> in subsequent cycles. Dexamethasone 4 mg orally or intravenously was administered prior to Kyprolis doses in the first and second cycles. A total of 70 patients were treated with this 20/27 mg/m<sup>2</sup> regimen. Baseline patient and disease characteristics are summarized in Table 26.

# Table 26: Demographics and Baseline Characteristics in Study PX-171-004 Part 2 (20/27 mg/m<sup>2</sup> Monotherapy

Regimen for Relapsed or Refractory Multiple Myeloma)		
Characteristics	Number of Patients (%)	
Patient Characteristics		
Enrolled patients	70 (100)	
Median age, years (range)	66 (45, 85)	
Age group, $< 65/\ge 65$ (years)	31 (44)/39 (56)	
Gender (male/female)	44 (63)/26 (37)	
Race (White/Black/Asian/Hispanic/Other)	52 (74)/12 (17)/3 (4)/2 (3)/1 (1)	
Disease Characteristics		
Number of Prior Regimens (median)	2ª	
Prior Transplantation	47 (67)	
Refractory Status to Most Recent Therapy <sup>b</sup>		
Refractory: Progression during most recent therapy	28 (40)	
Refractory: Progression within 60 days after completion of		
most recent therapy	7 (10)	
Refractory: $\leq 25\%$ response to treatment	10 (14)	
Relapsed: Progression after 60 days post treatment	23 (33)	
No Signs of Progression	2 (3)	
Years since diagnosis, median (range)	3.6 (0.7, 12.2)	
Plasma cell involvement (< 50%/≥ 50%/unknown)	54 (77)/14 (20)/1 (1)	
ISS Stage at Study Baseline, n (%)		
1	28 (40)	
I	25 (36)	
III	16 (23)	
Unknown	1 (1)	
Cytogenetics or FISH analyses		
Normal/Favorable	57 (81)	
Poor Prognosis	10 (14)	
Unknown	3 (4)	
Creatinine Clearance < 30 mL/min	1 (1)	

FISH = Fluorescence *in situ* hybridization; ISS = International Staging System

Categories for refractory status are derived by programmatic assessment using available laboratory data. Efficacy was evaluated by ORR as determined by IRC assessment using IMWG criteria. The median number of cycles started was seven. The ORR (PR or better) was 50% (95% CI: 38, 62) (see Table 27). The median DOR was

# Table 27: Response Categories in Study PX-171-004 Part 2 (20/27 mg/m<sup>2</sup> Monotherapy Reg

Table 27: Response Categories in Study PX-171-004 Part 2 (20/27 mg/m² Monotherapy Regimen)		
Characteristics	Study Patients <sup>a</sup> n (%)	
Number of Patients (%)	70 (100)	
Overall Response <sup>b</sup>	35 (50)	
95% CI°	(38 - 62)	
Response Category		
CR	1 (1)	
VGPR	18 (26)	
PR	16 (23)	

onfidence interval: CR = complete response: PR = partial response: VGPR = verv good partial response <sup>a</sup> Eligible patients had 1-3 prior lines of therapy and were refractory to the last regimen. As assessed by an Independent Review Committe <sup>c</sup> Exact confidence interval.

# 16 HOW SUPPLIED/STORAGE AND HANDLING

# 16.1 How Supplied

Kyprolis (carfilzomib) is supplied as An individually packaged single-dose vial containing 60 mg of carfilzomib as a white to off-white lyophilized cake or powder: NDC 76075-101-01.

16.2 Storage and Handling Unopened vials should be stored refrigerated 2°C to 8°C (36°F to 46°F). Retain in original package to protect

# 17 PATIENT COUNSELING INFORMATION

Discuss the following with patients prior to treatment with Kyprolis Cardiac Toxicities: Advise patients of the risks and symptoms of cardiac failure and ischemia [see Warnings and Precautions (5.1)]

Dehydration: Counsel patients to avoid dehydration, since patients receiving Kyprolis therapy may experienc omiting and/or diarrhea. Instruct patients to seek medical advice if they experience symptoms of dehydration

[see Warnings and Precautions (5.3)]. Respiratory: Advise patients that they may experience cough or shortness of breath (dyspnea) during treatment with Kyprolis. This most commonly occurs within a day of dosing. Advise patients to contact their physician if they experience shortness of breath [see Warnings and Precautions (5.6)].

Venous Thrombosis: Inform patients of the risk of venous thromboembolism and discuss the options for prophylaxis. Advise patients to seek immediate medical attention for symptoms of venous thrombosis or embolism ee Warnings and Precautions (5.8)

Infusion Reactions: Advise patients of the risk of infusion reactions, and discuss the common signs and symptoms infusion reactions with the patients [see Warnings and Precautions (5.9)].

Bleeding: Inform patients that they may bruise or bleed more easily or that it may take longer to stop bleeding and to report to their physician any prolonged, unusual or excessive bleeding. Instruct patients on the signs of occult bleeding [see Warnings and Precautions (5.10]]. Hepatic: Inform patients of the risk of developing hepatic failure. Advise patients to contact their physician if they

experience jaundice [see Warnings and Precautions (5.12)]. Other: Inform patients to contact their physician if they experience neurologic symptoms such as headaches, confusion, seizures, or visual loss [see Adverse Reactions (6) and Warnings and Precautions (5)].

Driving/Operating Machines: Advise patients that Kyprolis may cause fatigue, dizziness, fainting, and/or drop in blood pressure. Advise patients not to drive or operate machinery if they experience any of these symptoms [see Adverse Reactions (6.1)].

Embryo-Fetal Toxicity: Advise females of the potential risk to the fetus and to avoid pregnancy during treatment with Kyprolis. Advise female patients to use effective contraceptive measures to prevent pregnancy during treatment with Kyprolis and for 6 months following the final dose. Advise male patients with female sexual partners of reproductive potential to use effective contraception during treatment with Kyprolis and for 3 months following the final dose. Instruct patients to report pregnancy to their physicians immediately if they or their female partner becomes pregnant during treatment or within 6 months following the final dose [see Warnings and Precautions (5.16)].

Lactation: Advise patients to avoid breastfeeding while receiving Kyprolis and for 2 weeks after the final dose [see Use in Specific Populations (8.2)].

Concomitant Medications: Advise patients to discuss with their physician any medication they are currently taking prior to starting treatment with Kyprolis, or prior to starting any new medication(s) during treatment with Kyprolis.

Kyprolis <sup>®</sup> (carfilzomib)
Manufactured for:

Onvx Pharmaceuticals, Inc. one Amgen Center Drive Thousand Oaks, CA 91320-1799 U.S.A Site of Manufacture of the Drug Product Amgen Technology (Ireland) Unlimited Compan Pottery Road, Dun Laoghaire Co. Dublin, Ireland Site of Batch Release

Amgen Europe B.V. 4817 ZK Breda he Netherland

MCK01826 - V21 For any information about this medicine, please contact the local representative of the Marketing Authorization Holde

### THIS MEDICINE

Do not repeat the same prescription without consulting your doctor. Keep all medicaments out of reach of children.

> Council of Arab Health Ministers Union of Arab Pharmacists.